Hedge Fund Replication and Alternative Beta

Thierry Roncalli¹ Guillaume Weisang²

¹Évry University, France

²Department of Mathematical Sciences, Bentley University, MA

Laboratoire J. A. Dieudonné, Université de Nice Sophia-Antipolis, April 29, 2009

글 > - < 글 >

Outline

- Investing in Hedge Funds
 - The Success of the Hedge Fund Industry
 - Hedge Fund Replication
 - Factor Models
 - Previous Works
- Problems (2) HF Replication and Tracking Problems (2) HF Replication and Tracking Problems (2) HF Replication (2) HF Replica
 - Tactical Asset Allocation and Tracking Problems
 - Hedge Fund Replication: The Linear Gaussian Case
 - Hedge Fund Replication: The Non-Linear Non-Gaussian Case
- 3 Alpha Considerations
 - What is Alpha?
 - Explaining the Alpha
 - The Core/Satellite Approach
- ④ Conclusion
 - HF Replication in Practice
 - Main Ideas
 - Appendix

The Success of the Hedge Fund Industry Hedge Fund Replication Factor Models Previous Works

The Success of the Hedge Fund Industry

• Hedge-Funds (HF) deliver higher Sharpe ratios than Buy-and-Hold strategies on traditional asset classes¹:

	HFRI	SPX	UST
Annualized Return	9.94%	8.18%	5.60%
1Y Volatility	7.06%	14.3%	6.95%
Sharpe	0.77	0.26	0.18

• The performance behaviour of the HF industry was very good during the equity bear market between 2000 and 2003.

¹Jan. 1994 - Sep. 2008

Investing in Hedge Funds HF Replication and Tracking Problems Alpha Considerations

The Success of the Hedge Fund Industry Hedge Fund Replication Factor Models Previous Works

Performance between January 1994 and September 2008

Conclusion

Appendix



Thierry Roncalli, Guillaume Weisang HF Replication and Alternative Beta

Investing in Hedge Funds

HF Replication and Tracking Problems Alpha Considerations Conclusion Appendix The Success of the Hedge Fund Industry Hedge Fund Replication Factor Models Previous Works

Motivation

- Appealing characteristics of Hedge-Fund returns
 - Superior risk-return profiles
 - Moderate or time-varying correlation with standard assets (approximate call option)
- However, investment in Hedge-Funds is limited for many investors
 - Regulatory or minimum size constraints (retail, institutional)
 - Main criticisms:
 - Lack of transparency (risk management black box)
 - **Poor liquidity** (HF: monthly or quarterly, FoHF monthly, weekly or daily) \rightarrow particularly relevant in period of stress (redemption problems)
 - Fees (problem of pricing rather than high fees)
- Emergence of "clones"
 - To alleviate HF limitations for investors seeking exposure to HF type returns: daily trading, no size limitations, etc.
 - Clones cannot compete with the best single hedge funds, but they give a significant part of the performance of the hedge fund industry.
 - Distinction HF Tracker / HF Risk Management.

Investing in Hedge Funds

HF Replication and Tracking Problems Alpha Considerations Conclusion Appendix The Success of the Hedge Fund Industry Hedge Fund Replication Factor Models Previous Works

Replication Methods

Replication of Strategies

Systematic (quantitative) replication of strategies known to be followed by some funds

Examples

FX carry trade, selling of volatility, momentum strategy

Strengths

Transparency, exposure to non-linear payoffs and earnings of associated premiums

Weaknesses

allocation methodologies, amount to creation of a new fund

Replication of Payoff Distribution (Kat Approach)

Strategy reproducing volatility, skewness, kurtosis and correlation of conventional asset classes to HF

Strengths Weak dependency on current economic and financial conditions (according to Harry Kat)

Weaknesses

no replication of average returns, no time horizon, big entry ticket (amount to creation of tailor-made HF), exposed to breakdown in distribution and correlation

Factor Models

Reproduce the beta and risk/return profile of (the average of) hedge funds through investment in liquid instruments on standard asset classes

-∢ ≣ ▶

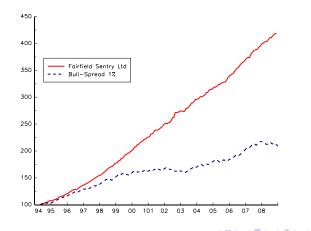
-

Our Focus !

The Success of the Hedge Fund Industry Hedge Fund Replication Factor Models Previous Works

Replication of Strategies

These tools are very useful, in particular since the Madoff Fraud [Clauss et al., 2009].



The Success of the Hedge Fund Industry Hedge Fund Replication Factor Models Previous Works

4 3 b

Replication of Payoff Distribution

- This approach has been proposed by Harry Kat.
- Mathematical framework by [Hocquard et al., 2008].
- Main idea :
 - Because Payoff function ⇒ return distribution, one may find the payoff function that implies the desired HF return distribution.
 - One can then generate that distribution by buying this payoff or by replicating the payoff.

The Success of the Hedge Fund Industry Hedge Fund Replication Factor Models Previous Works

Main idea behind Factor Models

Assumption

The structure of all HF returns can be summarized by a set of risk factors $\{r^{(i)}, i = 1, ..., m\}$.

Comment

- Arbitrage Pricing Theory (APT).
- Extension of Sharpe's style analysis for performance assessment.

A typical replication procedure

- Step 1: Factor model for HF returns: $r_k^{\mathsf{HF}} = \sum_{i=1}^m \beta^{(i)} r_k^{(i)} + \varepsilon_k$
- Step 2: Identification of the replicating portfolio strategy

$$r_k^{\mathsf{Clone}} = \sum_{i=1}^m \hat{\beta}^{(i)} r_k^{(i)}$$

The Success of the Hedge Fund Industry Hedge Fund Replication Factor Models Previous Works

・ 同 ト ・ ヨ ト ・ ヨ ト

Previous Works

- Linear models with linear assets [Fung and Hsieh, 1997, Amenc et al., 2007, Hasanhodzic and Lo, 2007]
 - Different types of factors have been included depending on the type of strategies followed by hedge funds. e.g. Convertible and Fixed Income Arbitrage, Event Driven, Long/Short Equity, etc.
 - More factors to improve in-sample (and out-sample) fit? Difference between replication from an academic and a practitioner point of view (explaining vs. replicating as an investment)

• Option-based models

Some authors have introduced options on an equity index as part of the factors [Diez de los Rios and Garcia, 2008]

$$r_{k}^{\mathsf{HF}} = \sum_{i=1}^{m} \beta^{(i)} r_{k}^{(i)} + \beta^{m+1} \max(r_{k}^{(1)} - s_{k}, 0) + \varepsilon_{k}$$

The Success of the Hedge Fund Industry Hedge Fund Replication Factor Models Previous Works

Previous Works Estimation procedures

- Classically, estimation and calibration procedures (in chronological order):
 - Full factor model regressions,
 - stepwise regressions (versus economic selection of factors),
 - and rolling-windows OLS (to try to capture dynamic allocation).
- More recently, state-space modeling has been introduced to model and estimate HF returns:
 - Markov Regime-Switching Model: $r_k^{\mathsf{HF}} = \sum_{i=1}^m \beta^{(i)}(S_k) r_k^{(i)} + \varepsilon_k$ with $\varepsilon_k \sim \mathcal{N}\left(0, \sigma^2(S_k)\right)$ and S_k is a discrete variable representing the state of the nature [Amenc et al., 2008];
 - and Kalman Filter [Roncalli and Teiletche, 2008].

The Success of the Hedge Fund Industry Hedge Fund Replication Factor Models Previous Works

- 4 同 2 4 日 2 4 日 2 4

Previous Works Results

- [Amenc et al., 2007] find that linear factor models fail the test of robustness, giving poor out-of-sample results.
- It seems that **economic selection** of factors provides a significant improvement over other methodologies on the tracking error in the out-of-sample robustness test.
- Capturing the *unobservable* dynamic allocation is very difficult, and estimates can vary greatly at balancing dates
- Non-linear models still represent a methodological challenge from a replication point-of-view

Tactical Asset Allocation and Tracking Problems Hedge Fund Replication: The Linear Gaussian Case Hedge Fund Replication: The Non-Linear Non-Gaussian Case

・ロト ・同ト ・ヨト ・ヨト

Tracking Problems

Definition

The following two equations define a tracking problem (TP) [Arulampalam et al., 2002]:

$$\begin{cases} \mathbf{x}_k = f(t_k, \mathbf{x}_{k-1}, \mathbf{v}_k) & (\text{Transition Equation}) \\ \mathbf{z}_k = h(t_k, \mathbf{x}_k, \eta_k) & (\text{Measurement Equation}) \end{cases}$$

where:

- $\mathbf{x}_k \in \mathbb{R}^{n_x}$ is the state vector, and $\mathbf{z}_k \in \mathbb{R}^{n_x}$ the measurement vector at step k.
- v_k et η_k are mutually independent i.i.d noise processes.
- The functions f and h can be non-linear functions.

The goal in a tracking problem is to estimate \mathbf{x}_k , the current state at step k using all available measurements $\mathbf{z}_{1:k}$.

Tactical Asset Allocation and Tracking Problems Hedge Fund Replication: The Linear Gaussian Case Hedge Fund Replication: The Non-Linear Non-Gaussian Case

Global Tactical Asset Allocation as a Tracking Problem

• Assume a factor model with *m* asset classes acting as factors. Let r_k^F be the return of the GTAA fund and $r_k^{(i)}$ be the return of the *i*th asset class ('the factors') at time index *k*. We assume that:

$$\mathbf{r}_{k}^{\mathrm{F}} = \sum_{i=1}^{m} \boldsymbol{\beta}_{k}^{(i)} \mathbf{r}_{k}^{(i)} + \boldsymbol{\eta}_{k}$$

and $\beta_{(t)}^{(i)} = \beta_k^{(i)}$ for $t \in]t_{k-1}, t_k[$ where $\beta_{(t)}^{(i)}$ is the weight of the i^{th} asset class at time t.

• We associate the following tracking problem:

$$\begin{cases} \beta_k = f(t_k, \beta_{k-1}, \nu_k) \\ r_k^{\mathsf{F}} = \mathbf{r}_k^{\top} \beta_k + \eta_k \end{cases}$$

where the vector of weights $\beta_k = \left(\beta_k^{(1)}, \dots, \beta_k^{(m)}\right)^\top$ is the state vector, and r_k^{F} is the measurement.

Tactical Asset Allocation and Tracking Problems Hedge Fund Replication: The Linear Gaussian Case Hedge Fund Replication: The Non-Linear Non-Gaussian Case

・同・ ・ヨ・ ・ヨ・

Solving with Kalman Filter

• f is linear:

$$\beta_k = \beta_{k-1} + \nu_k$$

and v_k and η_k are mutually independent i.i.d Gaussian noises.

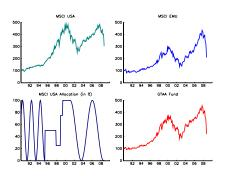
- The Kalman Filter is a recursive algorithm providing the optimal solution in the linear Gaussian case. At each time index k, among other things, it provides us with :
 - $\beta_{k|k-1}^{(i)}$ the prediction of the exposures;
 - $\beta_{k|k}^{(i)}$ the filtered estimate of the exposures;
 - $\beta_{k|n}^{(i)}$ the smoothed estimate of the exposures.

If $v_k = 0$, $\beta_{k|k}^{(i)}$ is the recursive OLS estimate whereas $\beta_{k|n}^{(i)}$ is the OLS estimate.

Tactical Asset Allocation and Tracking Problems Hedge Fund Replication: The Linear Gaussian Case Hedge Fund Replication: The Non-Linear Non-Gaussian Case

Solving with Kalman Filter

We constructed a GTAA fund allocating $w_k^{\rm US}$ in MSCI USA and $w_k^{\rm EU}=1-w_k^{\rm US}$ in MSCI EU.



- Moving OLS: choice of the lag window?
- Kalman Filter:
 - $\beta_0 \sim \mathcal{N}(b_0, \mathbf{0})$ with $b_0 = \left(w_0^{\text{US}}, w_0^{\text{EU}}\right)^\top$ • $\eta_k = 0$ • $v_k \sim \mathcal{N}(\mathbf{0}, Q)$
 - KF #1: Q is a full matrix.
 - KF #2: Q is a diagonal matrix (correlation between β⁽¹⁾_μ and β⁽²⁾_μ is zero).

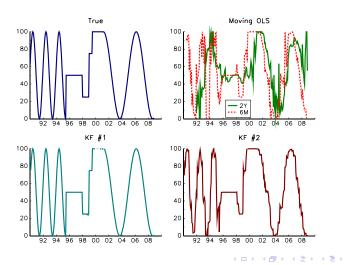
(日本) (日本) (日本)

3

Tactical Asset Allocation and Tracking Problems Hedge Fund Replication: The Linear Gaussian Case Hedge Fund Replication: The Non-Linear Non-Gaussian Case

3

Solving with Kalman Filter



Thierry Roncalli, Guillaume Weisang HF Replication and Alternative Beta

Tactical Asset Allocation and Tracking Problems Hedge Fund Replication: The Linear Gaussian Case Hedge Fund Replication: The Non-Linear Non-Gaussian Case

Link between GTAA and HF replications

The return of a hedge fund may be decomposed into two components:

$$r_{k}^{\mathrm{HF}} = \underbrace{\sum_{i=1}^{m} \beta_{k}^{(i)} r_{k}^{(i)}}_{\mathrm{GTAA \ factors}} + \underbrace{\sum_{i=m+1}^{p} \beta_{k}^{(i)} r_{k}^{(i)}}_{\mathrm{HF \ factors}}$$

The idea of HF replication is to replicate the first part. Let's note $\eta_k = \sum_{i=m+1}^p w_k^{(i)} r_k^{(i)}$. The TP system becomes:

$$\begin{cases} \boldsymbol{\beta}_{k} = \boldsymbol{\beta}_{k-1} + \boldsymbol{\nu}_{k} \\ \boldsymbol{r}_{k}^{\mathrm{HF}} = \boldsymbol{\mathbf{r}}_{k}^{\top} \boldsymbol{\beta}_{k} + \boldsymbol{\eta}_{k} \end{cases}$$

 \Rightarrow HF replication is done at the industry level because of the term η_k which captures the performance of stock picking strategies, illiquid assets, non-linear assets, high frequency strategies, etc.

$$\begin{array}{l} \mathsf{Aggregation} \\ \mathsf{Efficient market hypothesis} \end{array} \right\} \stackrel{?}{\Longrightarrow} \left\{ \begin{array}{l} \mathbb{E}\left[\boldsymbol{v}_{k} \right] = \boldsymbol{0} \\ \boldsymbol{\sigma}\left[\boldsymbol{v}_{k} \right] \ll \boldsymbol{\sigma}\left[\boldsymbol{r}_{k}^{\mathrm{HF}} \right] \end{array} \right.$$

 \Rightarrow Long/Short Equity \neq Equity Market Neutral.

Tactical Asset Allocation and Tracking Problems Hedge Fund Replication: The Linear Gaussian Case Hedge Fund Replication: The Non-Linear Non-Gaussian Case

(日) (日) (日)

Replicating with Kalman Filter Some remarks about model specification

- Initialization step: $eta_0 \sim \mathscr{N}(b_0,V_0) \Rightarrow$ Diffuse prior distribution.
- Factors specification and system identification: importance of low correlation between factors
- Specification of the covariance matrix Q of the transition equation (diagonal or not ? Should it be constant ?)

Tactical Asset Allocation and Tracking Problems Hedge Fund Replication: The Linear Gaussian Case Hedge Fund Replication: The Non-Linear Non-Gaussian Case

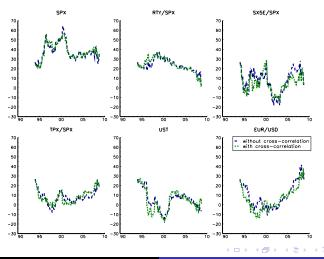
Replicating with Kalman Filter

- We consider the replication of the Hedge Fund Research (HFR) Index using 6 asset classes:
 - an equity exposure in the S&P 500 index (SPX)
 - a L/S position between Russell 2000 and S&P 500 indexes (RTY/SPX)
 - a L/S position between DJ Eurostoxx 50 and S&P 500 indexes (SX5E/SPX)
 - a L/S position between Topix and S&P 500 indexes (TPX/SPX)
 - a bond position in the 10-years US Treasury (UST)
 - and a FX position in the EUR/USD
- For realistic results, exposures are assumed to be realised using futures (hedged in USD) with a monthly sampling period.
- Study period: January 1994 September 2008.

Tactical Asset Allocation and Tracking Problems Hedge Fund Replication: The Linear Gaussian Case Hedge Fund Replication: The Non-Linear Non-Gaussian Case

Replicating with Kalman Filter

Results: Evolution of the weights $\hat{eta}_{k|k-1}^{(i)}$



Thierry Roncalli, Guillaume Weisang HF Replication and Alternative Beta

Tactical Asset Allocation and Tracking Problems Hedge Fund Replication: The Linear Gaussian Case Hedge Fund Replication: The Non-Linear Non-Gaussian Case

(日) (日) (日)

Replicating with Kalman Filter Decomposing HF returns into alpha and beta

Following [Hasanhodzic and Lo, 2007, Roncalli and Teiletche, 2008], one can introduce the following concepts:

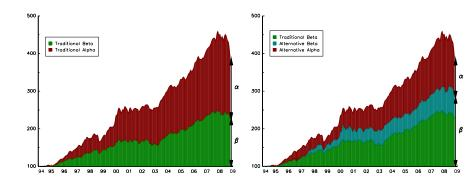
$$\begin{array}{lll} r_{k}^{\rm HF} - r_{k}^{(0)} & = & \sum_{i=1}^{m} \bar{\beta}^{(i)} \left(r_{k}^{(i)} - r_{k}^{(0)} \right) & ({\rm Traditional Beta}) \\ & + & \sum_{i=1}^{m} \left(\hat{\beta}_{k|k-1}^{(i)} - \bar{\beta}^{(i)} \right) \left(r_{k}^{(i)} - r_{k}^{(0)} \right) & ({\rm Alternative Beta}) \\ & + & \left(r_{k}^{\rm HF} - \left(\left(1 - \sum_{i=1}^{m} \hat{\beta}_{k|k-1}^{(i)} \right) r_{k}^{(0)} + \sum_{i=1}^{m} \hat{\beta}_{k|k-1}^{(i)} r_{k}^{(i)} \right) \right) & ({\rm Alternative Alpha}) \end{array}$$

where $r_k^{(0)}$ represents the risk-free return and $\bar{\beta}^{(i)} = \frac{1}{n} \sum_{k=1}^n \hat{\beta}_{k|k-1}^{(i)}$.

Tactical Asset Allocation and Tracking Problems Hedge Fund Replication: The Linear Gaussian Case Hedge Fund Replication: The Non-Linear Non-Gaussian Case

< ∃ >

Replicating with Kalman Filter Performance attribution between alpha and beta



Tactical Asset Allocation and Tracking Problems Hedge Fund Replication: The Linear Gaussian Case Hedge Fund Replication: The Non-Linear Non-Gaussian Case

・ロト ・ 一 ・ ・ ・ ・ ・ ・ ・ ・

-

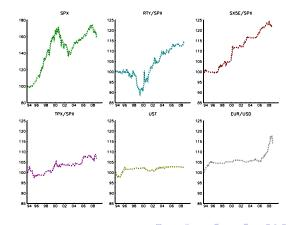
Replicating with Kalman Filter Decomposition of the yearly performance

	Traditional		Alteri	Total	
Period	Alpha	Beta	Alpha	Beta	
1994	0.43	1.13	0.68	0.88	1.56
1995	6.99	13.56	7.00	13.55	21.50
1996	11.77	8.35	12.18	7.95	21.10
1997	7.21	8.94	-2.61	19.93	16.79
1998	-3.98	6.87	-4.44	7.39	2.62
1999	15.56	13.62	7.96	21.61	31.29
2000	3.03	1.90	3.63	1.31	4.98
2001	4.08	0.53	2.11	2.47	4.62
2002	4.39	-5.59	0.74	-2.18	-1.45
2003	2.99	16.08	3.96	15.00	19.55
2004	1.23	7.71	1.83	7.08	9.03
2005	2.30	6.84	1.44	7.74	9.30
2006	2.32	10.33	1.10	11.67	12.89
2007	5.30	4.43	3.35	6.39	9.96
2008	-5.96	-5.13	-4.90	-6.19	-10.78
1994-2008	3.80	5.92	2.22	7.55	9.94
1997-2008	3.14	5.46	1.14	7.55	8.77
2000-2008	2.20	4.02	1.48	4.75	6.30

Tactical Asset Allocation and Tracking Problems Hedge Fund Replication: The Linear Gaussian Case Hedge Fund Replication: The Non-Linear Non-Gaussian Case

Replicating with Kalman Filter Performance attribution of the replicated strategy

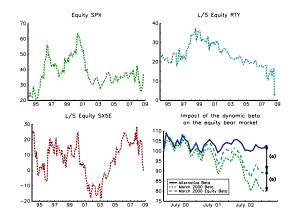
- The main contributor is the long equity exposure.
- Three other strategies have a good contribution:
 - the two L/S equity strategies on small caps and Eurozone;
 - and the FX position EUR/USD.
- TPX/SPX and US Treasury Bonds have little impact. Nonetheless, in the replication process, they can help track the volatility.



Tactical Asset Allocation and Tracking Problems Hedge Fund Replication: The Linear Gaussian Case Hedge Fund Replication: The Non-Linear Non-Gaussian Case

Replicating with Kalman Filter The equity bear market between 2000 and 2003

- Highest exposure to equity was in March 2000 (≈ 64%)
- After March 2000, it appears that the good performance of the HF industry may be explained by two components (cf. bottom right figure):
 - (a) a decrease of directional equity leverage;
 - (b) a good position on L/S equity on US small caps (RTY) and a good bet on L/S equity between DJ Eurostoxx 50 and SP500 (SX5E).



Tactical Asset Allocation and Tracking Problems Hedge Fund Replication: The Linear Gaussian Case Hedge Fund Replication: The Non-Linear Non-Gaussian Case

The Problem of Factors Selection

Two questions about adding or deleting a factor:

- Improvement of the performance of the replication ?
- **2** Pertinence ? (risk management \neq HF tracker)

		$\hat{\mu}_{1Y}$	$\pi_{ m AB}$	$\sigma_{ m TE}$	ρ	τ	ρs
	6F	7.55	75.93	3.52	87.35	67.10	84.96
+	CREDIT	7.35	73.91	3.51	87.46	67.30	85.11
+	GSCI	7.46	75.07	3.55	87.42	68.74	86.52
+	VIX	6.55	65.94	4.05	83.71	67.29	85.14
+	BUND	7.75	77.94	3.54	87.09	66.95	84.84
+	JPY/USD	7.37	74.18	3.56	87.02	66.42	84.23
+	USD/GBP	7.48	75.25	3.58	86.81	66.66	84.63
+	MXEF/SPX	7.56	76.06	3.03	90.68	72.92	89.94
-	SPX	6.42	64.56	6.31	47.51	32.19	45.82
_	RTY/SPX	7.08	71.20	4.66	75.92	54.02	73.55
_	SX5E/SPX	6.51	65.47	3.73	85.88	68.19	85.94
_	TPX/SPX	7.34	73.82	3.72	85.78	64.43	82.30
-	UŚT	7.86	79.13	3.50	87.47	66.92	84.79
-	EUR/USD	6.57	66.08	3.60	86.59	66.66	84.70
	7F	7.82	78.64	3.05	90.55	72.92	89.95

・同・ ・ヨ・ ・ヨ・

Tactical Asset Allocation and Tracking Problems Hedge Fund Replication: The Linear Gaussian Case Hedge Fund Replication: The Non-Linear Non-Gaussian Case

Which Strategy may be replicated?

Name π_{AB} $\sigma_{\rm TE}$ ρ τ ρs HFR Event Driven (Total) 73.08 78.20 59.58 78.55 4.16 HFRI ED: Merger Arbitrage 2.93 65.23 43.75 60.87 62.72 HFRI ED: Private Issue/Registered Daily 24.90 36.17 34.11 6.73 31.15 HFRI ED Distressed / Restructuring 79.77 4.70 58.36 41.50 57.14 HFRI Equity Hedge (Total) 53.97 4.50 87.35 68.65 87.12 HFRI EH: Energy / Basic Materials 17.15 46.20 30.39 42.98 41.41 HFRI EH: Equity Market Neutral 70.59 2.84 45.77 32.31 44.52 HFRIEH: Quant Directional 69.59 5.23 92.48 75.32 91.63 HERIEH: Short Bias 4.48 10.18 86.34 70.69 87.18 HFRI EH: Technology / Healthcare 10.69 82.66 61.39 78.99 56.81 HFRI Emerging Markets (Total) 71.99 10.37 69.99 47.27 64.78 HFRI Emerging Markets: Asia Excluding-Japan 82.47 9.99 63.84 47.23 64.56 HFRI Emerging Markets: Global 60.29 10.52 65.94 46.14 62.47 HFRI Emerging Markets: Russia/E Europe 25.73 43.47 30.52 43.60 35.21 HFRI Emerging Markets: Latin America 73.96 13.61 61.68 39.54 55.36 HFR Macro (Total) 69.97 5.71 61.82 44.21 62.28 HFRI Macro Syst Diversified 76.70 49.26 6.06 65.87 57.99 HFRI Relative Value (Total) 67.94 3.07 56.46 40.48 55.74 HFRI RV: Yield Alternatives 81.76 5.98 52.23 32.30 45.27 HERI RV Fixed Income - Asset Backed 50.81 4.29 7.53 4.75 6.77 HFRI RV: Fixed Income - Conversion Arbeit 30.30 80.26 4.36 52.48 43.74 HFRI RV Fixed Income Corporate 105.67 4.23 51.41 35.73 49 96 HFRI RV Multi - Strategy 90.95 3.06 56.41 41.59 58.42 HERI FOE: Conservative 85.13 2.98 63.09 47.63 65.09 HERI FOF: Diversified 91.91 4.64 70.65 50.62 68.71 HERI FOF: Market Defensive 68.56 5.09 44.05 29.13 41.17 HFRI FOF: Strategic 98.25 5.62 79.14 58.81 77.02 HFRI Fund of Funds Composite 92.31 4.23 73.40 53.74 71.94

HFRI Fund Weighted Hedge Fund

◆臣▶ 臣 の

84.96

Thierry Roncalli, Guillaume Weisang

87.35

67.10

3.52

75.93

Tactical Asset Allocation and Tracking Problems Hedge Fund Replication: The Linear Gaussian Case Hedge Fund Replication: The Non-Linear Non-Gaussian Case

4 B N 4 B N

Hedge Fund Replication: The Non-Linear Non-Gaussian Case

- HF Returns are not Gaussians
 - negative skewness and positive excess kurtosis.
- Non-Linearities in HF Returns
 - Non-linearities in hedge-fund returns have been documented from the very start of hedge-fund replication – see, e.g., [Fung and Hsieh, 1997].
 - It appears that non-linearities are important for some strategies but not for the entire industry [Diez de los Rios and Garcia, 2008].
 - Non-linearities may be due to positions in derivative instruments or uncaptured dynamic strategies see, e.g., [Merton, 1981].
 - No successful hedge fund replication using non-linear models has ever been done

Tactical Asset Allocation and Tracking Problems Hedge Fund Replication: The Linear Gaussian Case Hedge Fund Replication: The Non-Linear Non-Gaussian Case

イロト イポト イヨト イヨト

The Gaussian Distribution Assumption

We consider the following tracking problem:

$$\begin{cases} \mathbf{r}_{k}^{\mathrm{HF}} = \mathbf{r}_{k}^{\top} \boldsymbol{\beta}_{k} + \boldsymbol{\eta}_{k} \\ \boldsymbol{\beta}_{k} = \boldsymbol{\beta}_{k-1} + \boldsymbol{\nu}_{k} \\ \boldsymbol{\eta}_{k} \sim \mathcal{H} \end{cases}$$

with \mathcal{H} a non Gaussian distribution. TP may be solved using Particle Filters.

Assuming that \mathscr{H} is a Skew t distribution $\mathscr{S}(\mu_{\eta}, \sigma_{\eta}, \alpha_{\eta}, v_{\eta})$, we consider three estimation methods:

- $(\mathsf{PF} \# 1)$ We estimate by ML the parameters of \mathscr{H} using the KF tracking errors.
- (PF #2) We estimate the m+3 parameters by GMM with the moment conditions (classical MM + two moments on the skewness and kurtosis).
- (PF #3) The estimates are those of (PF #2) except for the parameter $\hat{\alpha}_{\eta}$ which is forced to -10.

Tactical Asset Allocation and Tracking Problems Hedge Fund Replication: The Linear Gaussian Case Hedge Fund Replication: The Non-Linear Non-Gaussian Case

The Gaussian Distribution Assumption Results with SIR algorithm and 50000 particles

	$\hat{\mu}_{1Y}$	$\hat{\sigma}_{1\mathrm{Y}}$	5	γ1	γ ₂
HF	9.94	7.06	0.77	-0.57	2.76
LKF ²	7.55	6.91	0.45	-0.02	2.25
PF #1	7.76	7.44	0.45	-0.03	2.02
PF #2	7.57	7.28	0.43	-0.11	1.93
PF #3	6.90	7.99	0.31	-0.57	2.88
	π_{AB}	$\sigma_{ m TE}$	ρ	τ	ρs
LKF	75.93	3.52	87.35	67.10	84.96
PF #1	78.09	4.03	84.71	63.49	81.94
PF #2	76.13	4.25	82.51	61.60	80.20
PF #3	69.43	5.11	77.62	54.75	73.55

Conclusion

With linear assets, higher kurtosis and negative skewness come at the cost of a higher tracking error $\sigma_{\rm TE}$.

 \Rightarrow It is not the right way to do it.

 2 LKF = 6F model + KF.

< ∃ →

Tactical Asset Allocation and Tracking Problems Hedge Fund Replication: The Linear Gaussian Case Hedge Fund Replication: The Non-Linear Non-Gaussian Case

Taking into account Non-Linear Assets Using option factors

Problem: Results are data dependent

We must be careful with backtests on options. Generally, what is realized is not exactly what has been predicted because of liquidity, bid/ask spread, size amount (e.g., backtest with VIX).

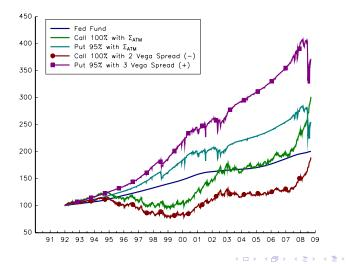
Example

We consider a systematic strategy of selling 1M put (respectively call) options with strike 95% (respectively 100%) at the end of the month. Results in a daily basis are reported in the next Figure.

Backtests clearly depend on the rebalancing dates (e.g., the end of the month is certainly a most favorable time for selling put options). Results are dependent on the implied volatility data and on skew's and bid/ask spread's assumptions.

Tactical Asset Allocation and Tracking Problems Hedge Fund Replication: The Linear Gaussian Case Hedge Fund Replication: The Non-Linear Non-Gaussian Case

Taking into account Non-Linear Assets Using option factors



Tactical Asset Allocation and Tracking Problems Hedge Fund Replication: The Linear Gaussian Case Hedge Fund Replication: The Non-Linear Non-Gaussian Case

Taking into account Non-Linear Assets Using option factors with exogenous strikes

The TP system becomes

$$\begin{cases} r_{k}^{\text{HF}} = \sum_{i=1}^{m} \beta_{k}^{(i)} r_{k}^{(i)} + \beta_{k}^{(m+1)} r_{k}^{(m+1)} (s_{k}) + \eta_{k} \\ \beta_{k} = \beta_{k-1} + \nu_{k} \end{cases}$$

where $r_k^{(m+1)}(s_k)$ is the return of a systematic one-month option selling strategy on S&P 500 and s_k is the (exogenous) strike of the option at time index k.

 \Rightarrow The TP remains linear with respect to the state variables and may be solved using Kalman Filter.

Tactical Asset Allocation and Tracking Problems Hedge Fund Replication: The Linear Gaussian Case Hedge Fund Replication: The Non-Linear Non-Gaussian Case

Taking into account Non-Linear Assets Using option factors with exogenous strikes

Table: Results of replicating the HFRI index

	s _k	$\hat{\mu}_{1Y}$	$\hat{\sigma}_{1\mathrm{Y}}$	5	γ1	γ2	
HF		9.94	7.06	0.77	-0.57	2.76	
LKF		7.55	6.91	0.45	-0.02	2.25	
	95%	7.61	6.93	0.46	-0.21	2.91	
Call	100%	7.92	6.94	0.50	-0.22	2.92	
	105%	8.14	6.88	0.54	-0.06	2.40	
	95%	7.77	6.98	0.48	-0.22	3.35	
Put	100%	8.15	6.97	0.53	-0.20	3.29	
	105%	8.27	6.92	0.55	-0.04	2.60	
		π_{AB}	$\sigma_{ m TE}$	ρ	τ	ρs	
LKF		75.93	3.52	87.35	67.10	84.96	
	95%	76.62	3.55	87.12	65.48	83.56	
Call	100%	79.74	3.58	86.95	65.53	83.61	
	105%	81.90	3.55	87.07	66.81	84.57	
	95%	78.20	3.49	87.68	66.61	84.33	
Put	100%	81.98	3.53	87.40	66.60	84.22	
	105%	83.21	3.48	87.62	67.68	85.21	

Tactical Asset Allocation and Tracking Problems Hedge Fund Replication: The Linear Gaussian Case Hedge Fund Replication: The Non-Linear Non-Gaussian Case

3

Taking into account Non-Linear Assets Using option factors with exogenous strikes

Table: Results of replicating the HFRI Relative Value index

	s _k	$\hat{\mu}_{1Y}$	$\hat{\sigma}_{1\mathrm{Y}}$	5	γ1	γ2	
HF		8.50	3.62	1.11	-2.76	15.22	
LKF		5.77	2.75	0.52	0.16	1.18	
	95%	6.44	2.97	0.69	-0.48	3.29	
Call	100%	6.71	3.02	0.77	-0.46	3.69	
	105%	7.13	2.97	0.92	0.12	1.97	
	95%	6.75	4.28	0.55	-6.49	66.57	
Put	100%	6.97	3.07	0.84	-0.84	6.06	
	105%	6.81	2.85	0.85	0.24	1.80	
		π_{AB}	$\sigma_{ m TE}$	ρ	τ	ρs	
LKF		67.94	3.07	56.46	40.48	55.74	
	95%	75.76	3.01	59.68	38.38	53.10	
Call	100%	78.99	3.05	58.74	37.10	51.05	
	105%	83.88	3.20	54.06	38.58	53.30	
	95%	79.49	3.38	64.42	38.94	54.77	
Put	100%	82.00	3.03	59.74	37.60	52.40	
	105%	80.13	3.15	54.63	39.26	54.44	

Tactical Asset Allocation and Tracking Problems Hedge Fund Replication: The Linear Gaussian Case Hedge Fund Replication: The Non-Linear Non-Gaussian Case

3

Taking into account Non-Linear Assets Using option factors with endogenous strikes

The TP system becomes

$$\left\{ \begin{array}{l} r_{k}^{\mathrm{HF}} = \sum_{i=1}^{m} \beta_{k}^{(i)} r_{k}^{(i)} + \beta_{k}^{(m+1)} r_{k}^{(m+1)} \left(s_{k}\right) + \eta_{k} \\ \left(\begin{matrix} \beta_{k} \\ s_{k} \end{matrix} \right) = \left(\begin{matrix} \beta_{k-1} \\ s_{k-1} \end{matrix} \right) + \left(\begin{matrix} v_{k} \\ \varepsilon_{k} \end{matrix} \right) \\ \left(\begin{matrix} v_{k} \\ \varepsilon_{k} \end{matrix} \right) \sim \mathcal{N} \left(\left(\begin{matrix} \mathbf{0} \\ \mathbf{0} \end{matrix} \right), \left(\begin{matrix} Q & \mathbf{0} \\ \mathbf{0} & \sigma_{s}^{2} \end{matrix} \right) \right) \end{array} \right)$$

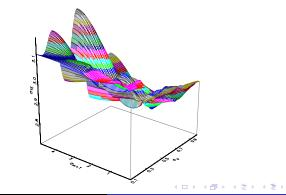
 \Rightarrow The TP is not linear with respect to the state variables and may be solved using Particles Filters.

Tactical Asset Allocation and Tracking Problems Hedge Fund Replication: The Linear Gaussian Case Hedge Fund Replication: The Non-Linear Non-Gaussian Case

Taking into account Non-Linear Assets Using option factors with endogenous strikes

Problems with maximum likelihood method: computational time and convergence. \Rightarrow We prefer to use a grid approach.

Figure: Grid approach applied to the HFRI RV index

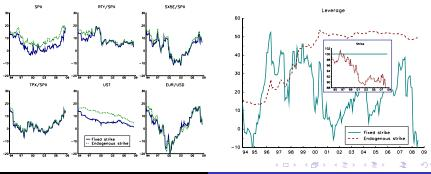


Tactical Asset Allocation and Tracking Problems Hedge Fund Replication: The Linear Gaussian Case Hedge Fund Replication: The Non-Linear Non-Gaussian Case

Taking into account Non-Linear Assets Using option factors with endogenous strikes

Figure: Exposures of the linear assets for the HFRI RV index

Figure: Option exposures and strikes for the HFRI RV index



Thierry Roncalli, Guillaume Weisang

HF Replication and Alternative Beta

What is Alpha? Explaining the Alpha The Core/Satellite Approach

A 34 b

What is Alpha?

- Notice the alpha is formulated as the unexplained residual of the replication strategy against the benchmarked HF. Thus, the alpha aggregates the performance of all uncaptured effects.
- Considering the performance of the state-space modeling and the monthly frequency of our replication, we consider that the uncaptured strategies remaining in the alpha could be generated either by dynamic trading in derivatives instruments or trading at ultra high frequencies or in illiquid assets (real estate, private equity, distress securities).
- A Core-Satellite approach to replication is more appropriated than trying to perfectly replicate HF.

What is Alpha? Explaining the Alpha The Core/Satellite Approach

3 + 4 = +

Breakdown on the HF performance

- 75% corresponds to alternative beta which may be reproduced by the tracker;
- 25% is the alternative alpha of which:
 - 10% corresponds in fact to alternative beta which may not be implemented and are lost due to the dynamic allocation;
 - 15% makes up a component that we call the pure alternative alpha: optional, high-frequency and/or illiquid strategies

d	$\hat{\mu}_{1Y}^{\mathrm{HF}}$	$\hat{\mu}_{1Y}^{\text{Clone}}$	$\pi_{ m AB}$	$\sigma_{ m TE}$	ρ	au	$ ho_s$
-1	9.94	7.55	75.93	3.52	87.35	67.10	84.96
0	9.94	8.39	84.45	1.94	96.17	80.18	94.55
1	9.94	8.42	84.77	2.05	95.71	80.09	94.42
2	9.94	8.39 8.42 8.26	83.11	2.22	94.96	78.42	93.59

Table: Impact of time lags implementation

What is Alpha? Explaining the Alpha The Core/Satellite Approach

The Core/Satellite Approach

Problem

Improving the quality of replication requires investing in illiquid or optional strategies. \Rightarrow This is in contradiction with the investment philosophy of Hedge Fund Replication.

Solution

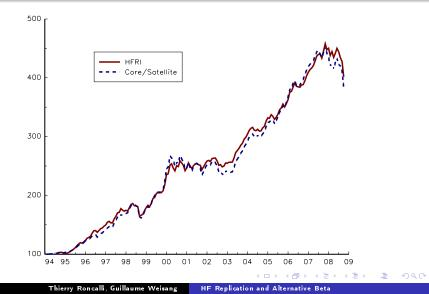
- Core: alternative beta
- Satellite: illiquid or optional strategies

Example

- 70% of alternative beta
- 10% of opt/quant strategies (SGI Vol premium & JPM Carry Max)
- 10% of real estate (UK IPD & NCREIF property)
- 10% of private equity (LPX buyout & LPX venture)

What is Alpha? Explaining the Alpha The Core/Satellite Approach

The Core/Satellite Approach



HF Replication in Practice Main Ideas

HF Replication in Practice

Asset managers and commercial investment banks have launched hedge fund replication products since 2006:

- BNP Paribas (Innocap Salto), Deutsche Bank (ARB), Goldman Sachs (ART), JPMorgan (HF AltBeta), Merrill Lynch (Torrus Factor Index), Société Générale (SGI Alternative Beta), etc.
- BlueWhite Al (ABF), Partners Group (ABS), Sgam Al (T-REX), SSgA (Premia), etc.

Products exist in several forms: Fund, Index, Short/Reverse, Leveraged, ETF, etc.

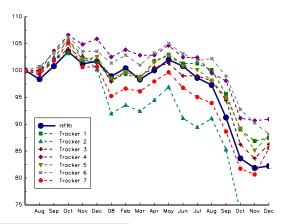
The three main applications are: investing, managing liquidity and hedging (especially since the HF liquidity crisis in 2008).

A B > A B >

HF Replication in Practice Main Ideas

HF Replication in Practice

Figure: Comparison³ HFRI / Trackers



³Hedged in Euro.

Thierry Roncalli, Guillaume Weisang HF Replication and Alternative Beta

HF Replication in Practice Main Ideas

Main Ideas

- We must distinguish Hedge Fund Replication (HFR) for Risk Management purposes and Investment purposes.
- Does HFR work?
 - No for single hedge funds, specific strategies.
 - Yes if you consider the HF industry as a whole and for some specific strategies (long/short equity for example).
- From an investment point of view, building a HF tracker does not mean building a new hedge fund and it must have the following characteristics:
 - Liquidity (using only liquid futures).
 - Transparency (for example by giving the portfolio composition).
- What is the best replication method?
 - Certainly the Kalman filter.
 - Rolling-window OLS suffers of lack of reactivity.
 - Particle filters are not necessary (if you don't need options).
- Do we have to take into account non-linearities in HFR?
 - No if you want to build an investment vehicle.
 - Perhaps yes for risk management purposes (but more work is required on the subject).

Statistics Description

- $\hat{\mu}_{1Y}$ is the annualized performance;
- $\pi_{\rm AB}$ the proportion of the HFRI index performance explained by the clone;
- σ_{TE} is the yearly tracking error;
- ρ, τ and ρ_S are respectively the linear correlation, the Kendall tau and the Spearman rho between the monthly returns of the clone and the HFRI index;
- *s* is the sharpe ratio;
- γ_1 is the skewness;
- γ_2 is the excess kurtosis.

4 3 b

For Further Reading I

- N. Amenc, W. Géhin, L. Martellini, and J-C. Meyfredi. The Myths and Limits of Passive Hedge Fund Replication. Working Paper, 2007.
- N. Amenc, L. Martellini, J-C. Meyfredi and V. Ziemann. Passive Hedge Fund Replication – Beyong the Linear Case. Working Paper, 2007.
- S. Arulampalam, S. Maskell, N.J. Gordon and T. Clapp. A tutorial on particle filters for online nonlinear/non-Gaussian Bayesian tracking.
 IEEE Transaction on Signal Processing, 50(2):174-188, Februrary 2002.

< ∃ >

For Further Reading II

P. Clauss, T. Roncalli and G. Weisang.
 Risk Management Lessons from Madoff.
 Working Paper, 2009.
 Available at SSRN: http://ssrn.com/abstract=1358086.

A. Diez de los Rios and R. Garcia. Assessing and Valuing the Non-Linear Structure of Hedge Fund Returns.

Working Paper, 2008.

📄 W. Fung and D. A. Hsieh.

Empirical Characteristics of Dynamic Trading Strategies: the Case of Hedge Funds.

4 3 b

Review of Financial Studies, 10:275-302, 1997.

For Further Reading III

J. Hasanhodzic and A. W. Lo.

Can Hedge-Fund Returns Be Replicated?: The Linear Case. Journal of Investment Management, 5(2):5-45, 2007.

A. Hocquard, N. Papageorgiou and B. Rémillard,

Optimal hedging strategies with an application to hedge fund replication.

Wilmott Magazine, Jan-Feb, 62-66, 2008.



H M Kat

Alternative Routes to Hedge Fund Return Replication. Journal of Wealth Management, 10(3):25-39, 2007.



R. C. Merton.

On Market Timing and Investment Performance. I. An Equilibrium Theory of Value for Market Forecasts.

4 3 b

Journal of Business, 54(3):363-406, 1981.

For Further Reading IV



T. Roncalli and J. Teiletche.

An alternative approach to alternative beta. Journal of Financial Transformation, 24:43-52, 2008. Available at SSRN: http://ssrn.com/abstract=1035521.

T. Roncalli and G. Weisang.

Tracking Problems, Hedge Fund Replications and Alternative Beta. *Working Paper*, 2008.

Available at SSRN: http://ssrn.com/abstract=1325190.

Kalman Filter

If one assumes the tracking problem to be linear and Gaussian, we have

$$\begin{bmatrix} \mathbf{x}_k = \mathbf{c}_k + F_k \mathbf{x}_{k-1} + \mathbf{v}_k \\ \mathbf{z}_k = \mathbf{d}_k + H_k \mathbf{x}_k + \eta_k \end{bmatrix}$$

with $v_k \sim \mathcal{N}(0, Q_k)$ and $\eta_k \sim \mathcal{N}(0, S_k)$. Let $p(\mathbf{x}_0) = \phi(\mathbf{x}_0, \mathbf{\hat{R}}_0, \mathbf{\hat{P}}_0)$ be the initial distribution of the state vector. We have

$$\begin{aligned} \rho(\mathbf{x}_k \mid \mathbf{z}_{1:k-1}) &= \phi\left(\mathbf{x}_{k-1}, \hat{\mathbf{x}}_{k|k-1}, \hat{\mathbf{P}}_{k|k-1}\right) \\ \rho(\mathbf{x}_k \mid \mathbf{z}_{1:k}) &= \phi\left(\mathbf{x}_k, \hat{\mathbf{x}}_{k|k}, \hat{\mathbf{P}}_{k|k}\right) \end{aligned}$$

with

$$\begin{cases} \hat{\mathbf{x}}_{k|k-1} = \mathbf{c}_{k} + F_{k} \hat{\mathbf{x}}_{k-1|k-1} \\ \hat{\mathbf{P}}_{k|k-1} = F_{k} \hat{\mathbf{P}}_{k-1|k-1} F_{k}^{\top} + Q_{k} \\ \hat{\mathbf{z}}_{k|k-1} = \mathbf{d}_{k} + H_{k} \hat{\mathbf{x}}_{k|k-1} \\ \hat{\mathbf{e}}_{k} = \mathbf{z}_{k} - \hat{\mathbf{z}}_{k|k-1} \\ \hat{\mathbf{v}}_{k} = H_{k} \hat{\mathbf{P}}_{k|k-1} H_{k}^{\top} + S_{k} \\ \hat{\mathbf{x}}_{k|k} = \hat{\mathbf{x}}_{k|k-1} + \hat{\mathbf{P}}_{k|k-1} H_{k}^{\top} \hat{V}_{k}^{-1} \hat{\mathbf{e}}_{k} \\ \hat{\mathbf{P}}_{k|k} = \hat{\mathbf{P}}_{k|k-1} - \hat{\mathbf{P}}_{k|k-1} H_{k}^{\top} \hat{V}_{k}^{-1} H_{k} \hat{\mathbf{P}}_{k|k-1} \end{cases}$$

3

Particle Filters

Let $\{\mathbf{x}_{k}^{i}, w_{k}^{i}\}_{i=1}^{N_{s}}$ denotes a set of support points $\{\mathbf{x}_{k}^{i}, i = 1, \ldots, N_{s}\}$ and their associated weights $\{w_{k}^{i}, i = 1, \ldots, N_{s}\}$ characterizing the posterior density $p(\mathbf{x}_{k} \mid \mathbf{z}_{0:k})$. The posterior density at time k can then be approximated as

$$p(\mathbf{x}_k \mid \mathbf{z}_k) \approx \sum_{i=1}^{N_s} w_k^i \delta\left(\mathbf{x}_k - \mathbf{x}_k^i\right)$$

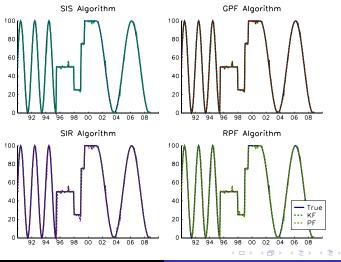
If $p(x) \propto \pi(x)$ and let $x^s \sim q(x)$ be samples from the importance density $q(\cdot)$, we have by Bayes rule

$$w_{k}^{i} \propto w_{k-1}^{i} \frac{p\left(\mathbf{z}_{k} \mid \mathbf{x}_{k}^{i}\right) \times p\left(\mathbf{x}_{k}^{i} \mid \mathbf{x}_{k-1}^{i}\right)}{q\left(\mathbf{x}_{k}^{i} \mid \mathbf{x}_{k-1}^{i}, \mathbf{z}_{k}\right)}$$

This equation is the core of Particle filters. Considering different assumptions leads to different numerical algorithms (SIS, GPF, SIR, RPF, etc.).

(日) (日) (日)

Particle Filters



Thierry Roncalli, Guillaume Weisang

HF Replication and Alternative Beta

3