# How Machine Learning Can Improve Portfolio Allocation of Robo-Advisors

Thierry Roncalli\*

\*Amundi Asset Management<sup>1</sup>, France.

swissQuant Conference, Zurich, May 16th, 2019





<sup>1</sup>The opinions expressed in this presentation are those of the authors and are not meant to represent the opinions or official positions of Amundi Asset Management. This presentation is based on research works of Thierry Roncalli, Edmond Lezmi, Thibault Bourgeron, Joan Gonzalvez, Jean-Charles Richard and Jiali Xu.

Robo-advisors everywhere What are the challenges? Machine learning and robo-advisors

# Definition

"In its primary sense, robo-advisory is a term for defining automated portfolio management. This includes automated trading and rebalancing, but also automated portfolio allocation" (Bourgeron et al., 2018, page 1).

What is the issue? Solving portfolio optimization with machine learning algorithms Conclusion

# Some figures

#### US market

- The five largest robo-advisors:
  - Vanguard Personal Advisor Services (\$115 bn in 2018 vs \$47 bn in 2016)
  - Schwab Intelligent Portfolios (\$33 bn in 2018 vs \$10 bn in 2016)
  - Betterment (\$16 bn in 2018 vs \$7 bn in 2016)
  - Wealthfront (\$11 bn in 2018)
  - Personal Capital (\$8 bn in 2018)
- The tree that hides the forest: 22 new robo-advisors in 2014, 44 new robo-advisors in 2015, etc.
- In 2015, Blackrock acquired FutureAdvisor (\$0.8 bn) for a value between 150 and 200 millions of dollar
- $\Rightarrow$  What is planned?

\$1 trillion of assets in 2020 (OECD, 2017)

Robo-advisors everywhere What are the challenges?

# Some figures

#### European market

• It is dominated by the UK: Nutmeg ( $\pounds$ 1.5 bn), Zen Assets ( $\pounds$ 1 bn), Fidelity (US/UK), etc.

Robo-advisors everywhere What are the challenges?

 Vaamo (Germany), True Wealth (Switzerland), OwlHub (Germany), Moneyfarm (UK/Italy), Scalable Capital (Germany/UK), Yomoni (France), Werthstein (Switzerland), WeSave (France), Fundshop (France), Quirion (Switzerland), Ginmon (Germany), Marie Quantier (France), Descartes Finance (Switzerland), etc.

Less than €1 bn in 2016, €6 bn in 2017 and €14 bn in 2018

#### Motivation

- Digitalization of financial services in the US (millennials and others)
- Management fee reduction in Europe

Robo-advisors everywhere What are the challenges? Machine learning and robo-advisors

# What are the objectives of a robo-advisor?

The underlying idea is to offer a customized service

- Better knowing the individual investor
  - What are the goals of the investor? (saving, retirement, housing, education financing, etc.)
  - What is the risk aversion of the investor?
  - MIFID II compliant
- Building more appropriate asset allocation solutions
  - Robo-advisors claim to offer a customized solution
  - Robo-advisors claim to offer a cost-efficient solution
  - Robo-advisors claim to offer a more-transparent solution

Robo-advisors everywhere What are the challenges? Machine learning and robo-advisors

What are the objectives of a robo-advisor?

#### **Reality is different**

- Closed system with a few number of products
- Small universe of assets classes
- Web/digital application or robo-advisor?

What is the issue? Solving portfolio optimization with machine learning algorithms Conclusion Robo-advisors everywhere What are the challenges? Machine learning and robo-advisors

# Robo-advisors today



#### This is the robo!

What is the issue? Solving portfolio optimization with machine learning algorithms Conclusion Robo-advisors everywhere What are the challenges? Machine learning and robo-advisors

# Robo-advisors tomorrow



#### This is the robo-advisor!

What is the issue? Solving portfolio optimization with machine learning algorithms Conclusion Robo-advisors everywhere What are the challenges? Machine learning and robo-advisors

# The industry of asset management

#### This is a map



#### This is a map



#### What is different? What remains the same?

Robo-advisors everywhere What are the challenges? Machine learning and robo-advisors

# The industry of asset management

#### This is a mobile



#### This is a smartphone



#### What is different? What remains the same?

Robo-advisors everywhere What are the challenges? Machine learning and robo-advisors

#### The industry of asset management

# You don't buy a product

# You buy a service

Conclusion

Robo-advisors everywhere What are the challenges? Machine learning and robo-advisors

# The industry of asset management

Wealth management Retail investors

Retail distribution

Institutional investors

 $\Rightarrow$  Not one robo-advisor but at least 3 robo-advisory concepts:

- Retail investors (BtoC)
- Oistribution channels (BtoB)
- Banking networks (BtoB/BtoC)

#### What is the issue? What are the challenges Machine learning and rob

# Retail investors

Mass production versus mass customization

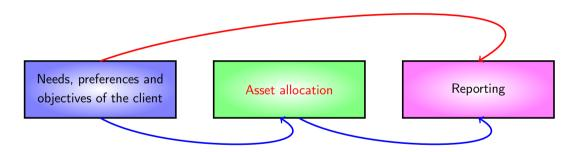
"While mass production has happened a long time ago in investment management through the introduction of mutual funds and more recently exchange traded funds, a new industrial revolution is currently under way, which involves mass customization, a production and distribution technique that will allow individual investors to gain access to scalable and cost-efficient forms of goal-based investing solutions" (Martellini<sup>2</sup>, 2016, page 5).

- $\Rightarrow$  3 dimensions:
  - KYC
  - Bespoke/customized solution
  - Client reporting

<sup>&</sup>lt;sup>2</sup>Martellini, L. (2016), Mass Customization Versus Mass Production – How an Industrial Revolution is About to Take Place in Money Management and Why It Involves a Shift from Investment Products to Investment Solutions, *Journal of Investment Management*, 14(3), pp. 5-13.

What is the issue? Solving portfolio optimization with machine learning algorithms Conclusion Robo-advisors everywhere What are the challenges? Machine learning and robo-advisors

# Goal-based investing



The main issues are:

- Asset allocation engine
- Producing the reporting according to client needs

What is the issue? Solving portfolio optimization with machine learning algorithms Conclusion

# Goal-based investing

#### Portfolio management engine

- Lifestyle  $\Rightarrow$  lifecycle
- Goal setting (client profiling)
- What is the objective function?
  - Mean-variance utility function
  - Goal probability
  - Multi-objective function
  - Etc.
- Mass customization (tricky part)
  - Low correlation between income and saving/investment
  - Housing issue and real estate investment
  - Income volatility

#### Client reporting

What are the challenges?

- Return, volatility, Sharpe ratio, beta, Sortino ratio, etc.
- Probability to achieve a goal
  - Probability to have a supplementary retirement of \$300 per month, \$500 per month, \$1000 per month, etc.
  - Probability to finance children's education
  - Probability to purchase real estate
- Conflicting goals & trade-off costs between several goals (arbitrage)
- Positive and negative scenarios

#### $\textbf{Product} \Rightarrow \textbf{solution}$

#### The forgotten dimension

Robo-advisors everywhere What are the challenges? Machine learning and robo-advisors

# Distribution networks

#### How to manage hundreds of funds/portfolios from an industrial perspective?

25 distributors  $\times$  (20 investment portfolios + 20 model portfolios) = 1000 portfolios  $\Rightarrow$  50 fund managers

A robo-advisor is an integrated system between the asset manager and the distributor:

- Taking into account distributor's active views and/or advisor's active views and/or asset manager's views (tactical asset allocation)
- Open architecture investment platforms  $\Rightarrow$  model portfolios  $\neq$  investment portfolios
- Plugging thematic funds, sales/marketing campaign, etc.
- Trading ideas testing
- Custom reporting
- Etc.

Robo-advisors everywhere What are the challenges? Machine learning and robo-advisors

# (Private/retail) banking networks

What is different between robo-advisors for distribution networks and banking networks?

- The allocation is done by the financial advisor
- Private banking  $\Rightarrow$  open architecture  $\neq$  retail banking  $\Rightarrow$  closed architecture
- How to manage sticky positions (direct investment in some emblematic/iconic stocks)
- $\Rightarrow$  The goal is to reduce the commercial activity and to increase the advisory activity
- $\Rightarrow$  This implies to increase the allocation expertise of financial advisors

# The major issue is to build a robo that can be used and understood by financial advisors

What is the issue? Solving portfolio optimization with machine learning algorithms Conclusion Robo-advisors everywhere What are the challenges? Machine learning and robo-advisors

# Machine learning and robo-advisors

#### Machine learning

- Big data
- Digitalization
- Forecasting
- Scoring
- Learning & optimization algorithms

More than a data science

#### **Robo-advisors**

- Client profiling
- Expected returns
- Views and active bets
- Self-automated portfolio allocation
- Custom reporting

More than a web application

# How machine learning is used in finance?

- O Prediction
  - Trading signals
  - Alternative data
- Classification
  - Event analysis
  - NLP
- Optimization & on-line learning
  - Beyond MVO
  - Hyperparameter calibration
  - Optimal control

Robo-advisors everywhere What are the challenges? Machine learning and robo-advisors

# The issue of portfolio allocation

- Portfolio allocation generally reduces to mean-variance optimization
- Success of MVO portfolios  $\Rightarrow$  QP!
- What does diversification mean?
  - Diversification versus hedging
  - Volatility optimization?
- $\bullet$  The key parameter:  $\Sigma^{-1}$  and not  $\Sigma$
- Risk or arbitrage factors?
- Arbitrage factor = hedging portfolios
- Stability of MVO solutions
- The secret sauce of portfolio optimization

Robo-advisors everywhere What are the challenges? Machine learning and robo-advisors

# Robust asset allocation

- Shrinkage approach (Ledoit-Wolf solution = Tikhonov problem)
- Turnover constraints (*L*<sub>1</sub> penalization problem)
- $\bullet\,$  How to be sensitive to  $\Sigma$  and not to  $\Sigma^{-1}$ 
  - Risk budgeting approach (e.g. equal risk contribution, risk parity, etc.)
  - Logarithmic barrier problems
- Defining the robo-advisor optimization objective function  $\Rightarrow$  not a QP problem!
  - Defensive diversified funds (20/80)  $\Rightarrow$  RB-based function
  - Dynamic diversified funds (80/20)  $\Rightarrow$  MVO-based function
  - $\bullet\,$  Flexible funds  $\Rightarrow\,$  MVO-based between asset classes but RB-based within asset classes

#### one size fits all approach

Robo-advisors everywhere What are the challenges? Machine learning and robo-advisors

## Optimization algorithms for large-scale machine learning problems

- Cyclical coordinate descent (CCD)
- Alternative Direction Method of Multipliers (ADMM)
- Proximal operators (PO)
- Dykstra's algorithm



Robo-advisors everywhere What are the challenges? Machine learning and robo-advisors

## Solving the robo-advisor asset allocation problem

Two problems:

- Optimization of the portfolio weights
  - Main algorithm: ADMM
  - Sub algorithms: CCD + PO + Dykstra (+ QP)
- Calibration of the hyperparameters and online learning
  - Gaussian processes
  - Bayesian optimization

What is the issue? Solving portfolio optimization with machine learning algorithms Conclusion Robo-advisors everywhere What are the challenges? Machine learning and robo-advisors

# Machine learning and robo-advisors

And now the mathematics...

Robo-advisors everywhere What are the challenges? Machine learning and robo-advisors

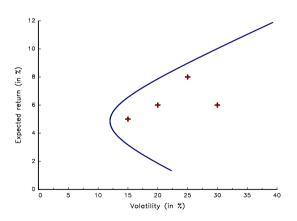
# Amundi Quantitative Research on portfolio allocation, machine learning and robo-advisors

#### Amundi Working Papers

- Alternative Risk Premia: What Do We Know?, WP-61-2017, February 2017.
- Robust Asset Allocation for Robo-Advisors, WP-75-2018, September 2018.
- Constrained Risk Budgeting Portfolios, WP-79-2019, February 2019.
- Financial Applications of Gaussian Processes and Bayesian Optimization, WP-80-2019, March 2019.

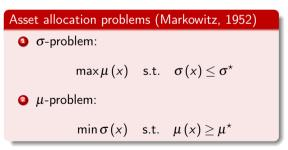
research-center.amundi.com

# Portfolio allocation



Markowitz optimization and quadratic programming Diversification, risk factors and arbitrage The secret sauce of portfolio optimization

Let  $\mu$  and  $\Sigma$  be the vector of expected returns and the covariance matrix of asset returns. We note  $\mu(x) = x^{\top}\mu$  the expected return of the portfolio and  $\sigma(x) = \sqrt{x^{\top}\Sigma x}$  the portfolio volatility



Portfolio allocation = Mean-variance optimization (MVO)

Markowitz optimization and quadratic programming Diversification, risk factors and arbitrage The secret sauce of portfolio optimization

## Why MVO is so popular?

#### QP trick (Markowitz, 1952 and 1956)

Transform the previous problems into a QP problem:

$$\begin{aligned} x^{\star}(\gamma) &= \arg\min\frac{1}{2}x^{\top}\Sigma x - \gamma x^{\top}\mu \\ \text{s.t.} \quad \mathbf{1}_{n}^{\top}x &= 1 \end{aligned}$$

Solving  $\sigma$ - and  $\mu$ -problems are equivalent to QP + bisection algorithm

- Mann, H.B. (1943), Quadratic Forms with Linear Constraints, American Mathematical Monthly, 50, pp. 430-433.
- Martin, A.D. (1955), Mathematical Programming of Portfolio Selections, Management Science, 1(2), pp. 152-166.
- Frank, M., and Wolfe, P. (1956), An Algorithm for Quadratic Programming, Naval Research Logistics Quarterly, 3, pp. 95-110.
- Hildreth, C. (1957), A Quadratic Programming Procedure, Naval Research Logistics Quarterly, 4, pp. 79-85.
- Barankin, E.W., and Dorfman, R. (1958), On Quadratic Programming, University of California Publications in Statistics, 2(13), pp. 285-318.
- Beale, E.M.L. (1959), On Quadratic Programming, Naval Research Logistics Quarterly, 6(3), pp. 227-243.
- Wolfe, P. (1959), The Simplex method for Quadratic Programming, Econometrica, 27, pp. 382-398.

#### Mean-variance optimization = Quadratic programming

Markowitz optimization and quadratic programming Diversification, risk factors and arbitrage The secret sauce of portfolio optimization

#### Extension to other asset allocation problems

#### Definition

A quadratic programming (QP) problem is an optimization problem with a quadratic objective function and linear inequality constraints:

$$x^{\star} = \arg \min \frac{1}{2} x^{\top} Q x - x^{\top} R$$
  
s.t.  $Sx \leq T$ 

- Portfolio optimization with a benchmark/Tracking-error problems  $\Rightarrow$  Always QP!
- Active management with views/Black-Litterman model ⇒ Always QP!
- Index sampling ⇒ Always QP!
- Turnover management ⇒ Always QP!
- Linear and quadratic transaction cost models ⇒ Always QP!

#### **QP** everywhere!

Markowitz optimization and quadratic programming Diversification, risk factors and arbitrage The secret sauce of portfolio optimization

# Diversification versus hedging

- Diversification: a concept easy to understand?
- Diversification = the search of negative correlations?
- What is the difference between diversification and hedging?
- Diversification = volatility reduction?

Markowitz optimization and quadratic programming Diversification, risk factors and arbitrage The secret sauce of portfolio optimization

# What is the issue?

#### The rule of the game

The mean-variance approach is one of the most aggressive active management models: it concentrates the portfolio on a small number of bets (idiosyncratic factors and arbitrage factors).

 $\Rightarrow$  The goal of Markowitz optimization is not to diversify, but to build active bets and leverage them!

Markowitz optimization and quadratic programming Diversification, risk factors and arbitrage The secret sauce of portfolio optimization

# Why MVO portfolios are unstable?

 $\Rightarrow$  Because MVO portfolios are sensitive to the precision matrix  $\Sigma^{-1}$  and not directly to the covariance matrix  $\Sigma!$ 

Eigendecomposition of the precision matrix

We have 
$$\Sigma = V \Lambda V^{\top}$$
 and  $\Sigma^{-1} = (V \Lambda V^{\top})^{-1} = V^{\top^{-1}} \Lambda^{-1} V^{-1} = V \Lambda^{-1} V^{\top}$ .

The eigendecomposition of  $\mathscr{I}$  is then:

$$V_i(\mathscr{I}) = V_{n-i}(\Sigma) \quad ext{and} \quad \lambda_i(\mathscr{I}) = rac{1}{\lambda_{n-i}(\Sigma)}$$

 $\Rightarrow$  It means that the first factor of the precision matrix corresponds to the last factor of the covariance matrix and that the last factor of the precision matrix corresponds to the first factor.

Markowitz optimization and quadratic programming Diversification, risk factors and arbitrage The secret sauce of portfolio optimization

### Illustration of the eigendecomposition of the precision matrix

If we consider the following example:  $\sigma_1 = 20\%$ ,  $\sigma_2 = 21\%$ ,  $\sigma_3 = 10\%$  and  $\rho_{i,j} = 80\%$ , we obtain the following eigendecomposition:

	Covariance matrix Σ			Precision matrix I		
Asset / Factor	1	2	3	1	2	3
1	65.35%	-72.29%	-22.43%	-22.43%	-72.29%	65.35%
2	69.38%	69.06%	-20.43%	-20.43%	69.06%	69.38%
3	30.26%	-2.21%	95.29%	95.29%	-2.21%	30.26%
Eigenvalue	8.31%	0.84%	0.26%	379.97	119.18	12.04
% cumulated	88.29%	97.20%	100.00%	74.33%	97.65%	100.00%
↑ ↑						
$12.04 \equiv 1/8.31\%$						
		-				

**Reverse order of eigenvectors** 

 $\Rightarrow$  Optimization on the last risk factors: idiosyncratic risk factors and (certainly) noise factors!

Markowitz optimization and quadratic programming Diversification, risk factors and arbitrage The secret sauce of portfolio optimization

# Risk factors versus arbitrage factors

We consider a universe of 6 assets. The volatility is equal respectively to 20%, 21%, 17%, 24%, 20% and 16%. For the correlation matrix, we have:

$$ho = \left(egin{array}{ccccccc} 1.00 & & & & \ 0.40 & 1.00 & & & \ 0.40 & 0.40 & 1.00 & & \ 0.50 & 0.50 & 0.50 & 1.00 & \ 0.50 & 0.50 & 0.50 & 0.60 & 1.00 & \ 0.50 & 0.50 & 0.50 & 0.60 & 0.60 & 1.00 \end{array}
ight)$$

 $\Rightarrow$  We compute the minimum variance (MV) portfolio with a shortsale constraint

Markowitz optimization and quadratic programming Diversification, risk factors and arbitrage The secret sauce of portfolio optimization

#### Risk factors versus arbitrage factors

#### Table: Effect of deleting a PCA factor

<i>x</i> *	MV	$\lambda_1=0$	$\lambda_2 = 0$	$\lambda_3 = 0$	$\lambda_4=0$	$\lambda_5 = 0$	$\lambda_6 = 0$
$x_1^{\star}$	15.29	15.77	20.79	27.98	0.00	13.40	0.00
$x_2^{\star}$	10.98	16.92	1.46	12.31	0.00	8.86	0.00
$x_3^{\star}$	34.40	12.68	35.76	28.24	52.73	53.38	2.58
$x_4^{\star}$	0.00	22.88	0.00	0.00	0.00	0.00	0.00
$x_5^{\star}$	1.01	17.99	2.42	0.00	15.93	0.00	0.00
$x_6^{\star}$	38.32	13.76	39.57	31.48	31.34	24.36	97.42

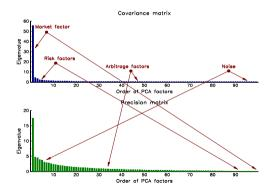
Source: Roncalli (2013)

 $\Rightarrow$  Deleting the first principal component factor has less impact than deleting the last principal component factor!

Markowitz optimization and quadratic programming Diversification, risk factors and arbitrage The secret sauce of portfolio optimization

# Noise versus arbitrage factors

#### Figure: Factor decomposition of the FTSE covariance matrix (June 2012)



 $\Rightarrow$  Shrinkage is then necessary to eliminate the noise factors, but is not sufficient because it is extremely difficult to filter the arbitrage factors!

Markowitz optimization and quadratic programming Diversification, risk factors and arbitrage The secret sauce of portfolio optimization

#### Mathematical optimality vs financial optimality

"The indifference of many investment practitioners to mean-variance optimization technology, despite its theoretical appeal, is understandable in many cases. The major problem with MV optimization is its tendency to maximize the effects of errors in the input assumptions. Unconstrained MV optimization can yield results that are inferior to those of simple equal-weighting schemes" (Michaud, 1989).

#### Are optimized portfolios optimal?



Markowitz optimization and quadratic programming Diversification, risk factors and arbitrage The secret sauce of portfolio optimization

#### Arbitrage factors create instability

- We consider a universe of 3 assets.
- The parameters are:  $\mu_1 = \mu_2 = 8\%$ ,  $\mu_3 = 5\%$ ,  $\sigma_1 = 20\%$ ,  $\sigma_2 = 21\%$ ,  $\sigma_3 = 10\%$  and  $\rho_{i,j} = 80\%$ .
- The objective is to maximize the expected return for a 15% volatility target.
- The optimal portfolio is (38.3%, 20.2%, 41.5%).

What is the sensitivity to the input parameters?

ρ		70%	90%		90%	
$\sigma_2$				18%	18%	
$\mu_1$						9%
X1	38.3	38.3	44.6	13.7	-8.0	60.6
×2	20.2	25.9	8.9	56.1	74.1	-5.4
×3	41.5	35.8	46.5	30.2	34.0	44.8

Markowitz optimization and quadratic programming Diversification, risk factors and arbitrage The secret sauce of portfolio optimization

### What is an arbitrage factor?

The magic formula (Stevens, 1998)

$$\mathbf{x}_i^\star = \gamma rac{\mu_i - eta_i^ op \mu^{(-i)}}{s_i^2}$$

where:

- $\beta_i$  is the hedging portfolio of Asset *i*
- $\beta_i^{\top} \mu^{(-i)}$  is the expected return of the hedging portfolio
- $s_i^2$  is the tracking error of the hedging portfolio

 $\Rightarrow$  Arbitrage factor = long/short position between an asset and its hedging portfolio

MVO diversification $\neq$ Diversification of risk factors=Concentration on arbitrage factors



Markowitz optimization and quadratic programming Diversification, risk factors and arbitrage The secret sauce of portfolio optimization

### What is an arbitrage factor?

#### Table: Hedging portfolios (in %) at the end of 2006

	SPX	SX5E	TPX	RTY	EM	US HY	EMBI	EUR	JPY	GSCI
SPX		58.6	6.0	150.3	-30.8	-0.5	5.0	-7.3	15.3	-25.5
SX5E	9.0		-1.2	-1.3	35.2	0.8	3.2	-4.5	-5.0	-1.5
TPX	0.4	-0.6		-2.4	38.1	1.1	-3.5	-4.9	-0.8	-0.3
RTY	48.6	-2.7	-10.4		26.2	-0.6	1.9	0.2	-6.4	5.6
EM	-4.1	30.9	69.2	10.9		0.9	4.6	9.1	3.9	33.1
ĪŪSĪHŢ	-5.0	53.5	160.0	-18.8	69.5		95.6	48.4	31.4	-211.7
EMBI	10.8	44.2	-102.1	12.3	73.4	19.4		-5.8	40.5	86.2
ĒŪR	-3.6	-14.7	-33.4	0.3	33.8	2.3	-1.4		56.7	48.2
JPY	6.8	-14.5	-4.8	-8.8	12.7	1.3	8.4	50.4		-33.2
ĞŜĊĪ –	-1.1	0.4	-0.2	0.8	10.7	-0.9	1.8	4.2	-3.3	
ŝi	0.3	0.7	0.9	0.5	0.7	0.1	0.2	0.4	0.4	1.2
$\mathscr{R}_{i}^{2}$	83.0	47.7	34.9	82.4	60.9	39.8	51.6	42.3	43.7	12.1

Source: Bruder et al. (2013)

Markowitz optimization and quadratic programming Diversification, risk factors and arbitrage The secret sauce of portfolio optimization

### What is an arbitrage factor?

The second magic formula (Bourgeron et al., 2018)

$$x_i^{\star} = y_i^{\star} + \omega_i \left( y_i^{\star} - z_i^{\star} \right)$$

where:

- $y^*$  is the optimal portfolio by assuming zero correlation
- $z^{\star}$  is the optimal portfolio of the hedging strategies
- $\omega_i$  is the leverage defined by:

$$\omega_i = rac{\sigma_i^2 - s_i^2}{s_i^2} = rac{ ext{idiosyncratic variance}}{ ext{tracking error variance}}$$

MVO diversification = Leverage/hedging strategy?

Markowitz optimization and quadratic programming Diversification, risk factors and arbitrage The secret sauce of portfolio optimization

### Implementing portfolio optimization in practice

#### The question

How to be exposed to common risk factors with Markowitz optimization?

#### The most frequent answer

Quants impose discretionary constraints:

• The secret sauce of portfolio allocation 😅

• WYWIWYG (what you want is what you get) 😅

Markowitz optimization and quadratic programming Diversification, risk factors and arbitrage The secret sauce of portfolio optimization

### The secret sauce of portfolio optimization

>

It is based on the iterative process:

$$\begin{split} \varsigma^{\star}_{(k)} &= & \arg\min\frac{1}{2}x^{\top}\Sigma x - \gamma x^{\top}\mu \\ \text{s.t.} & \left\{ \begin{array}{l} \mathbf{1}^{\top}x = 1 \\ \mathbf{0} \leqslant x \leqslant \mathbf{1} \\ x \in \Omega_{(k)} \end{array} \right. \end{split}$$

where  $\Omega_{(0)} = \mathbb{R}^n$  and k is the step.

This iterative process can be represented by the sequence  $\boldsymbol{P}$  defined as follows:

$$\boldsymbol{P} = \left\{ x_{(0)}^{\star}, \Omega_{(1)}, x_{(1)}^{\star}, \Omega_{(2)}, x_{(2)}^{\star}, \Omega_{(3)}, x_{(3)}^{\star}, \dots \right\}$$

Markowitz optimization and quadratic programming Diversification, risk factors and arbitrage The secret sauce of portfolio optimization

### An example of strategic asset allocation

#### Table: Expected returns and risks (in %)

				(4) (5)			
$\mu_i$	4.2	3.8	5.3	10.4 + 9.2	8.6	5.3	11.0   8.8
$\sigma_i$	5.0	5.0	7.0	10.0   15.0	15.0	15.0	18.0   30.0

#### Table: Correlation matrix of asset returns (in %)

	(1)	(2)	(3)	(4)	(5)	(6)	(7)	(8)	(9)	
US 10Y Bonds	(1)	100								
Euro 10Y Bonds	(2)	80	100							
IG Bonds	(3)	60	40	100	1					
HY Bonds	(4)	-20	-20	50	100					1
US Equities	(5)	-10	$-\bar{20}$	30	60	100				
Euro Equities	(6)	-20	$^{-10}$	20	60	90	100			1
Japan Equities	(7)	-20	-20	20	50	70	60	100		
EM Equities	(8)	-20	-20	30	60	70	70	70	100	1
Commodities	- <u>(</u> 9 <u>)</u> -	0	0	10		- 20	20		- 30	100

Markowitz optimization and quadratic programming Diversification, risk factors and arbitrage The secret sauce of portfolio optimization

### Building a strategic asset allocation

#### Table: The iterative trial-and-error solutions

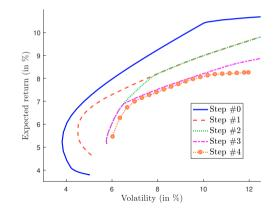
Step <i>k</i>		#0	#1	#2	#3	#4	•••	#K
US 10Y Bonds	(1)	28.39	25.00	24.99	25.00	12.13		10.00
Euro 10Y Bonds	(2)	0.00	15.90	18.60	16.50	22.13		30.00
IG Bonds	(3)	0.00	0.00	0.00	4.86	15.00		10.00
HY Bonds	(4)	69.64	25.00	16.41	10.00	10.00		5.00
US Equities	(5)	0.00	10.70	20.86	25.00	10.00		10.00
Euro Equities	(6)	0.00	0.00	3.16	5.00	20.00		20.00
Japan Equities	(7)	0.00	0.00	0.00	0.00	0.00		5.00
EM Equities	(8)	1.17	21.27	15.98	10.00	10.00		8.00
Commodities	- (9) -	0.79	2.13	0.00	3.64	0.73		2.00
$\mu(x)$		8.63	7.77	7.41	7.12	6.99		6.57
$\sigma(x)$		7.00	7.00	7.00	7.00	7.00		6.84
$SR(x \mid r)$		80.49	68.08	63.03	58.93	57.00		52.17

 $\Rightarrow$  cap of 25%, then at least 40% of equity, then Euro > US, then JPY > 5%, etc.

Markowitz optimization and quadratic programming Diversification, risk factors and arbitrage The secret sauce of portfolio optimization

## Scientific legitimacy of portfolio optimization?

Figure: How does the secret sauce of portfolio optimization work?



Defining the optimization problem of the robo-advisor Algorithms for solving the robo-advisor allocation problem Algorithms for calibrating the robo-advisor allocation problem

### How to model portfolio allocation of a robo-advisor?

We must complement Markowitz optimization by:

- introducing smoothness of the solution and/or
- imposing sparsity of the solution and/or
- introducing smoothness of rebalancing and/or
- imposing sparsity of rebalancing and/or
- considering risk factors instead of arbitrage factors and/or

• etc.

 $\Rightarrow$  We do not manage a defensive 20/80 diversified fund in the same way than an aggressive 80/20 diversified fund

Defining the optimization problem of the robo-advisor Algorithms for solving the robo-advisor allocation problem Algorithms for calibrating the robo-advisor allocation problem

### How to smooth the allocation?

#### The covariance shrinkage approach

- Let  $\hat{\Sigma}$  be the empirical covariance matrix. It is an unbiased estimator, but its convergence is very slow
- $\bullet\,$  Let  $\hat{\Phi}$  be another estimator which is biased but converges more quickly

Ledoit and Wolf (2003) propose to combine  $\hat{\Sigma}$  and  $\hat{\Phi}:$ 

 $\hat{\Sigma}(\alpha) = \alpha \hat{\Sigma} + (1-\alpha) \hat{\Phi}$ 

The value of  $\alpha$  is estimated by minimizing a quadratic loss:

$$lpha^{\star} = rgmin \mathbb{E}\left[\left\|\hat{\Sigma}\left(lpha
ight) - \Sigma
ight\|^{2}
ight]$$

Defining the optimization problem of the robo-advisor Algorithms for solving the robo-advisor allocation problem Algorithms for calibrating the robo-advisor allocation problem

#### How to smooth the allocation? Tikhonov regularization

• The Tikhonov problem can be written as follows:

$$\begin{array}{ll} x^{\star} & = & \arg\min\frac{1}{2}x^{\top}\Sigma x - \gamma x^{\top}\mu + \frac{1}{2}\rho_2 \left\| \mathsf{\Gamma}_2\left(x - x_0\right) \right\|_2^2 \\ & \text{s.t.} \quad x \in \Omega \end{array}$$

where  $\rho_2 > 0$  is a positive number,  $\Gamma_2$  is a  $n \times n \in$  matrix and  $x_0$  is an initial portfolio

• The Ledoit-Wolf covariance shrinkage method is a special case:

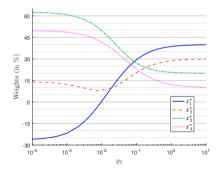
$$\rho_2 = \frac{1 - \alpha^*}{\alpha^*}$$
$$\Gamma_2 = \operatorname{chol} \hat{\Phi}$$

- The double shrinkage method is obtained by setting  $\Gamma_2 = I_n$  and  $x_0 \neq \mathbf{0}$
- The ridge regularization is defined by  $\Gamma_2 = I_n$

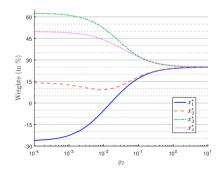
Defining the optimization problem of the robo-advisor Algorithms for solving the robo-advisor allocation problem Algorithms for calibrating the robo-advisor allocation problem

# How to smooth the allocation?

#### Figure: Ridge solution with a target portfolio



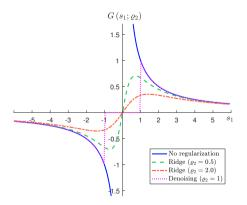
#### Figure: Ridge solution without a target portfolio



Defining the optimization problem of the robo-advisor Algorithms for solving the robo-advisor allocation problem Algorithms for calibrating the robo-advisor allocation problem

#### How to smooth the allocation? Relationship between Tikhonov regularization and spectral filtering

Figure: Inverse of singular values (or eigenvalues)



Defining the optimization problem of the robo-advisor Algorithms for solving the robo-advisor allocation problem Algorithms for calibrating the robo-advisor allocation problem

### How to sparsify the allocation? Rebalancing management

- Turnover constraint:  $\sum_{i=1}^{n} |x_i x_i^0| \leq \tau^+$
- Rebalancing costs:  $\sum_{i=1}^{n} (x_i^- c_i^- + x_i^+ c_i^+)$  where  $c_i^-$  and  $c_i^+$  are the bid and ask costs

 $\Rightarrow$  Special cases of the lasso problem:

$$\begin{aligned} x^{\star} &= \arg\min\frac{1}{2}x^{\top}\Sigma x - \gamma x^{\top}\mu + \rho_1 \|\Gamma_1(x - x_0)\|_1 \\ \text{s.t.} & x \in \Omega \end{aligned}$$

where  $\rho_1 > 0$  is a positive number,  $\Gamma_1$  is a  $n \times n \in$  matrix and  $x_0$  is an initial portfolio

Defining the optimization problem of the robo-advisor Algorithms for solving the robo-advisor allocation problem Algorithms for calibrating the robo-advisor allocation problem

## How to be sensitive to $\Sigma$ and not to $\Sigma^{-1}$ ?

Let  $x = (x_1, ..., x_n)$  be the weights of *n* assets in the portfolio. Let  $\mathscr{R}(x_1, ..., x_n)$  be a coherent and convex risk measure. We have:

$$\begin{aligned} \mathscr{R}(x_1,\ldots,x_n) &= \sum_{i=1}^n x_i \cdot \frac{\partial \mathscr{R}(x_1,\ldots,x_n)}{\partial x_i} \\ &= \sum_{i=1}^n \mathrm{RC}_i(x_1,\ldots,x_n) \end{aligned}$$

Let  $b = (b_1, ..., b_n)$  be a vector of budgets such that  $b_i \ge 0$  and  $\sum_{i=1}^n b_i = 1$ . The risk budgeting portfolio is defined by:

$$\mathrm{RC}_i = b_i \cdot \mathscr{R}(x_1, \ldots, x_n)$$

Defining the optimization problem of the robo-advisor Algorithms for solving the robo-advisor allocation problem Algorithms for calibrating the robo-advisor allocation problem

## How to be sensitive to $\Sigma$ and not to $\Sigma^{-1}$ ?

#### Illustration

- 3 assets
- Volatilities are respectively 30%, 20% and 15%
- Correlations are set to 80% between the  $1^{st}$  asset and the  $2^{nd}$  asset, 50% between the  $1^{st}$  asset and the  $3^{rd}$  asset and 30% between the  $2^{nd}$  asset and the  $3^{rd}$  asset
- $\bullet\,$  Budgets are set to 50%, 20% and 30%
- For the ERC (Equal Risk Contribution) portfolio, all the assets have the same risk budget

#### Weight budgeting (or traditional) approach

Asset	Weight	Marginal	Risk Contribution			
Asset	weight	Risk	Absolute	Relative		
1	50.00%	29.40%	14.70%	70.43%		
2	20.00%	16.63%	3.33%	15.93%		
3	30.00%	9.49%	2.85%	13.64%		
Volatility			20.87%			

#### Risk budgeting approach Marginal **Risk Contribution** Weight Asset Risk Absolute Relative 1 31.15% 28.08% 8.74% 50.00% 15.97% 3.50% 21.90% 20.00% 46.96% 5.25% 30.00% 11.17% 17.49% Volatility

ERC approach						
Asset	Weight	Marginal	Marginal Risk Contribu			
Asset	weight	Risk	Absolute	Relative		
1	19.69%	27.31%	5.38%	33.33%		
2	32.44%	16.57%	5.38%	33.33%		
3	47.87%	11.23%	5.38%	33.33%		
Volatility	Volatility 16.13%					

Defining the optimization problem of the robo-advisor Algorithms for solving the robo-advisor allocation problem Algorithms for calibrating the robo-advisor allocation problem

### How to be sensitive to $\Sigma$ and not to $\Sigma^{-1}$ ?

In the case of the volatility risk measure, risk budgeting is equivalent to solve the logarithmic barrier problem:

$$x^{\star} = \arg\min rac{1}{2}x^{\top}\Sigma x - \lambda \sum_{i=1}^{n} b_i \ln x_i$$

 $\Rightarrow$  Extension to Markowitz mean-variance utility function

Defining the optimization problem of the robo-advisor Algorithms for solving the robo-advisor allocation problem Algorithms for calibrating the robo-advisor allocation problem

### Defining the optimization problem of the robo-advisor

The optimization problem becomes:

$$\begin{aligned} \mathbf{x}_{t+1}^{\star} &= \arg\min\frac{1}{2}(x-b)^{\top} \Sigma_{t} (x-b) - \gamma (x-b)^{\top} \mu_{t} + \tilde{\rho}_{1} \left\| \tilde{\Gamma}_{1} (x-\tilde{x}) \right\|_{1}^{1} + \\ &= \frac{1}{2} \tilde{\rho}_{2} \left\| \tilde{\Gamma}_{2} (x-\tilde{x}) \right\|_{2}^{2} + \rho_{1} \left\| \Gamma_{1} (x-x_{t}) \right\|_{1} + \frac{1}{2} \rho_{2} \left\| \Gamma_{2} (x-x_{t}) \right\|_{2}^{2} - \lambda \sum_{i=1}^{n} b_{i} \ln x_{i} \\ \text{s.t.} \quad \begin{cases} \mathbf{1}^{\top} x = 1 \\ \mathbf{0} \leqslant x \leqslant \mathbf{1} \\ x \in \Omega \end{cases} \end{aligned}$$

where *b* is the benchmark portfolio,  $\tilde{x}$  is the reference (or SAA) portfolio and  $x_t$  is the current portfolio

#### This is not a QP problem!

Defining the optimization problem of the robo-advisor Algorithms for solving the robo-advisor allocation problem Algorithms for calibrating the robo-advisor allocation problem

### Optimization algorithms for large-scale machine learning problems

#### Fantastic Four

- Cyclical Coordinate Descent (CCD)
- Alternative Direction Method of Multipliers (ADMM)
- Proximal operators
- Dykstra's algorithm

Defining the optimization problem of the robo-advisor Algorithms for solving the robo-advisor allocation problem Algorithms for calibrating the robo-advisor allocation problem

### Coordinate descent methods

#### The fall and the rise of the descent method

In the 1980s:

- Conjugate gradient methods (Fletcher-Reeves, Polak-Ribiere, etc.)
- Quasi-Newton methods (NR, BFGS, DFP, etc.)

In the 1990s:

- Neural networks
- Learning rules: Descent, Momentum/Nesterov and Adaptive learning methods

In the 2000s:

- Gradient descent (by **observations**): Batch gradient descent (BGD), Stochatic gradient descent (SGD), Mini-batch gradient descent (MGD)
- Gradient descent (by **parameters**): Coordinate descent (CD), cyclical coordinate descent (CCD), Random coordinate descent (RCD)

Defining the optimization problem of the robo-advisor Algorithms for solving the robo-advisor allocation problem Algorithms for calibrating the robo-advisor allocation problem

### Coordinate descent methods

#### Descent method

The descent algorithm is defined by the following rule:

$$x^{(k+1)} = x^{(k)} + \Delta x^{(k)} = x^{(k)} - \eta D^{(k)}$$

At the  $k^{\text{th}}$  Iteration, the current solution  $x^{(k)}$  is updated by going in the opposite direction to  $D^{(k)}$  (generally, we set  $D^{(k)} = \partial_x f(x^{(k)})$ )

#### Coordinate descent method

Coordinate descent is a modification of the descent algorithm by minimizing the function along one coordinate at each step:

$$x_i^{(k+1)} = x_i^{(k)} + \Delta x_i^{(k)} = x_i^{(k)} - \eta D_i^{(k)}$$

 $\Rightarrow$  The coordinate descent algorithm becomes a scalar problem

Defining the optimization problem of the robo-advisor Algorithms for solving the robo-advisor allocation problem Algorithms for calibrating the robo-advisor allocation problem

### Cyclical coordinate descent (CCD)

Choice of the variable i

- Random coordinate descent (RCD)
   We assign a random number between 1 and n to the index i (Nesterov, 2012)
- Cyclical coordinate descent (CCD)
   We cyclically iterate through the coordinates (Tseng, 2001):

$$x_{i}^{(k+1)} = \operatorname*{arg\,min}_{x} f\left(x_{1}^{(k+1)}, \dots, x_{i-1}^{(k+1)}, x, x_{i+1}^{(k)}, \dots, x_{n}^{(k)}\right)$$

Defining the optimization problem of the robo-advisor Algorithms for solving the robo-advisor allocation problem Algorithms for calibrating the robo-advisor allocation problem

### Cyclical coordinate descent (CCD) Application to the linear regression

We consider the linear regression:

$$Y = X\beta + \varepsilon$$

where Y is a  $n \times 1$  vector, X is a  $n \times m$  matrix and  $\beta$  is a  $m \times 1$  vector. The optimization problem is:

$$\hat{eta} = rgmin f(eta) = rac{1}{2} (Y - Xeta)^{ op} (Y - Xeta)$$

Since we have  $\partial_{\beta} f(\beta) = -X^{\top} (Y - X\beta))$ , we deduce that:

$$\begin{array}{ll} \displaystyle \frac{f\left(\beta\right)}{\partial\,\beta_{j}} & = & x_{j}^{\top}\left(X\beta-Y\right) \\ & = & x_{j}^{\top}\left(x_{j}\beta_{j}+X_{(-j)}\beta_{(-j)}-Y\right) \\ & = & x_{j}^{\top}x_{j}\beta_{j}+x_{j}^{\top}X_{(-j)}\beta_{(-j)}-x_{j}^{\top}Y \end{array}$$

where  $x_j$  is the  $n \times 1$  vector corresponding to the  $j^{\text{th}}$  variable and  $X_{(-j)}$  is the  $n \times (m-1)$  matrix (without the  $j^{\text{th}}$  variable)

Defining the optimization problem of the robo-advisor Algorithms for solving the robo-advisor allocation problem Algorithms for calibrating the robo-advisor allocation problem

### Cyclical coordinate descent (CCD) Application to the linear regression

At the optimum, we have  $\partial_{\beta_i} f(\beta) = 0$  or:

$$\beta_j = \frac{x_j^\top Y - x_j^\top X_{(-j)} \beta_{(-j)}}{x_j^\top x_j} = \frac{x_j^\top \left(Y - X_{(-j)} \beta_{(-j)}\right)}{x_j^\top x_j}$$

#### CCD algorithm for the linear regression

We have:

$$eta_{j}^{(k+1)} = rac{x_{j}^{ op} \left(Y - \sum\limits_{j'=1}^{j-1} x_{j'} eta_{j'}^{(k+1)} - \sum\limits_{j'=j+1}^{m} x_{j'} eta_{j'}^{(k)}
ight)}{x_{j}^{ op} x_{j}}$$

 $\Rightarrow$  Introducing pointwise constraints is straightforward

Defining the optimization problem of the robo-advisor Algorithms for solving the robo-advisor allocation problem Algorithms for calibrating the robo-advisor allocation problem

### Cyclical coordinate descent (CCD) Application to the lasso regression

The objective function becomes:

$$f(\beta) = \frac{1}{2} (Y - X\beta)^{\top} (Y - X\beta) + \lambda \|\beta\|_{1}$$

Since the norm is separable –  $\|\beta\|_1 = \sum_{j=1}^m |\beta_j|$ , the first-order condition is:

$$x_j^{ op} \left( Xeta - Y 
ight) + \lambda \partial \left| eta_j 
ight| = 0$$

#### CCD algorithm for the lasso regression

We have:

$$\beta_j^{(k+1)} = \frac{1}{x_j^\top x_j} \mathscr{S}_{\lambda} \left( x_j^\top \left( Y - \sum_{i'=1}^{j-1} x_{j'} \beta_{j'}^{(k+1)} - \sum_{i'=i+1}^m x_{j'} \beta_{j'}^{(k)} \right) \right)$$

where  $\mathscr{S}_{\lambda}(v)$  is the soft-thresholding operator:  $\mathscr{S}_{\lambda}(v) = \operatorname{sign}(v) \cdot (|v| - \lambda)_{+}$ 

Defining the optimization problem of the robo-advisor Algorithms for solving the robo-advisor allocation problem Algorithms for calibrating the robo-advisor allocation problem

### CCD code of the lasso regression

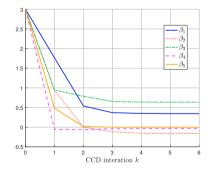
#### Table: Matlab code

for  $k = 1 \cdot n$  Tters for j = 1:m $x_j = X(:, j);$  $X_j = X;$  $X_{j}(:,j) = zeros(n,1);$ if lambda > 0 $v = x_i'*(Y - X_i*beta);$  $beta(j) = max(abs(v) - lambda, 0) * sign(v) / (x_j'*x_j):$ else  $beta(j) = x_j'*(Y - X_j*beta) / (x_j'*x_j);$ end end end

Defining the optimization problem of the robo-advisor Algorithms for solving the robo-advisor allocation problem Algorithms for calibrating the robo-advisor allocation problem

### Convergence of the CCD algorithm applied to the lasso regression

# Figure: Convergence of the CCD algorithm (lasso regression)



- The dimension problem is (2m,2m) for QP and (1,0) for CCD!
- CCD is faster for lasso regression than for linear regression (because of the soft-thresholding operator)!

### Suppose $n = 50\,000$ and $m = 1\,000\,000$ (DNA problem)

Defining the optimization problem of the robo-advisor Algorithms for solving the robo-advisor allocation problem Algorithms for calibrating the robo-advisor allocation problem

### Application to the risk budgeting problem

Roncalli (2013) shows that:

$$\mathbf{x}_{\mathrm{RB}} = rac{x^{\star}\left(\lambda
ight)}{\mathbf{1}^{ op}x^{\star}\left(\lambda
ight)}$$

where  $x^{\star}(\lambda)$  is the solution of the Lagrange problem

$$x^{\star}(\lambda) = \arg \min \mathscr{R}(x) - \lambda \sum_{i=1}^{n} b_i \ln x_i$$
  
s.t.  $x \ge \mathbf{0}$ 

where  $\lambda$  is an arbitrary positive scalar

 $\Rightarrow$  We obtain a logarithmic barrier problem

Defining the optimization problem of the robo-advisor Algorithms for solving the robo-advisor allocation problem Algorithms for calibrating the robo-advisor allocation problem

### Solving the risk budgeting problem with the CCD algorithm

In the case of the Markowitz utility function, the objective function is equal to:

$$f(x) = -x^{\top}\pi + c\sqrt{x^{\top}\Sigma x} - \lambda \sum_{i=1}^{n} b_i \ln x_i$$

where  $\pi = \mu - r$ . For the cycle k + 1 and the *i*<sup>th</sup> coordinate of the CCD algorithm, we have:

$$x_{i} = \frac{-c\left(\sigma_{i}\sum_{j\neq i}x_{j}\rho_{i,j}\sigma_{j}\right) + \pi_{i}\sigma\left(x\right) + \sqrt{\left(c\left(\sigma_{i}\sum_{j\neq i}x_{j}\rho_{i,j}\sigma_{j}\right) - \pi_{i}\sigma\left(x\right)\right)^{2} + 4\lambda cb_{i}\sigma_{i}^{2}\sigma\left(x\right)}}{2c\sigma_{i}^{2}}$$

In this equation, we have the following CCD correspondence:  $x_i \to x_i^{(k+1)}$ ,  $x_j \to x_j^{(k+1)}$  if j < i,  $x_j \to x_j^{(k)}$  if j > i,  $x \to \left(x_1^{(k+1)}, \dots, x_{i-1}^{(k+1)}, x_i^{(k)}, x_{i+1}^{(k)}, \dots, x_n^{(k)}\right)$ .

 $\Rightarrow$  Extension to many asset allocation problems with a logarithmic barrier or smart beta optimization problems (Richard and Roncalli, 2015).

Defining the optimization problem of the robo-advisor Algorithms for solving the robo-advisor allocation problem Algorithms for calibrating the robo-advisor allocation problem

### Alternative direction method of multipliers

#### Definition

The alternating direction method of multipliers (ADMM) is an algorithm introduced by Gabay and Mercier (1976) to solve problems which can be expressed as:

$$\{x^*, z^*\} = \arg\min f(x) + g(z)$$
  
s.t.  $Ax + Bz = c$ 

The algorithm is:

$$x^{(k)} = \arg \min \left\{ f(x) + \frac{\varphi}{2} \left\| Ax + Bz^{(k-1)} - c + u^{(k-1)} \right\|_{2}^{2} \right\}$$
  

$$z^{(k)} = \arg \min \left\{ g(z) + \frac{\varphi}{2} \left\| Ax^{(k)} + Bz - c + u^{(k-1)} \right\|_{2}^{2} \right\}$$
  

$$u^{(k)} = u^{(k-1)} + \left( Ax^{(k)} + Bz^{(k)} - c \right)$$

Defining the optimization problem of the robo-advisor Algorithms for solving the robo-advisor allocation problem Algorithms for calibrating the robo-advisor allocation problem

### An example of ADMM

We consider the following optimization problem:

$$x^{\star} = \arg\min f(x)$$
 s.t.  $x^{-} \le x \le x^{+}$ 

It can be written as:

$$\{x^{\star}, z^{\star}\} = \arg\min f(x) + g(z) \quad \text{s.t.} \quad x - z = \mathbf{0}_n$$

where  $g(z) = \mathbb{1}_{\Omega}(x)$  and  $\Omega = \{x : x^- \le x \le x^+\}$ . By setting  $\varphi = \frac{1}{2}$ , the z-step becomes:

$$z^{(k)} = \arg \min \left\{ g(z) + \frac{1}{2} \left\| x^{(k)} - z + u^{(k-1)} \right\|_2^2 \right\}$$
$$= \operatorname{prox}_g \left( x^{(k)} + u^{(k-1)} \right)$$

where the proximal operator is the box projection:

$$\mathsf{prox}_{g}(v) = x^{-} \odot \mathbb{1}\left\{v < x^{-}\right\} + v \odot \mathbb{1}\left\{x^{-} \le v \le x^{+}\right\} + x^{+} \odot \mathbb{1}\left\{v > x^{+}\right\}$$

Defining the optimization problem of the robo-advisor Algorithms for solving the robo-advisor allocation problem Algorithms for calibrating the robo-advisor allocation problem

### An example of ADMM (cont'd)

The ADMM algorithm is then:

$$\begin{aligned} x^{(k)} &= \arg\min\left\{f(x) + \frac{1}{2} \left\|x - z^{(k-1)} + u^{(k-1)}\right\|_{2}^{2}\right\} \\ z^{(k)} &= \operatorname{prox}_{g}\left(x^{(k)} + u^{(k-1)}\right) \\ u^{(k)} &= u^{(k-1)} + \left(x^{(k)} - z^{(k)}\right) \end{aligned}$$

 $\Rightarrow$  Solving the constrained optimization problem consists in solving the unconstrained optimization problem, applying the box projection and iterating these steps until convergence

Defining the optimization problem of the robo-advisor Algorithms for solving the robo-advisor allocation problem Algorithms for calibrating the robo-advisor allocation problem

### ADMM and the Cholesky trick

We consider the following problem:

$$\begin{array}{rcl} x^{\star} & = & \arg\max\mathscr{U}\left(x\right) \\ & \text{s.t.} & \left\{ \begin{array}{l} x \in \Omega \\ \sqrt{x^{\top}\Sigma x} \leq \bar{\sigma} \end{array} \right. \end{array}$$

We have:

$$\{x^{\star}, z^{\star}\} = \arg\min f(x) + g(z)$$
  
s.t.  $-Lx + z = \mathbf{0}_n$ 

where  $f(x) = -\mathscr{U}(x) + \mathbb{1}_{\Omega}(x)$ ,  $g(z) = \mathbb{1}_{\mathscr{E}}(z)$ ,  $\mathscr{E} = \left\{ z \in \mathbb{R}^n : ||z||_2^2 \leq \bar{\sigma}^2 \right\}$  and L is the upper Cholesky decomposition matrix of  $\Sigma$ :

$$||z||_{2}^{2} = z^{\top}z = x^{\top}L^{\top}Lx = x^{\top}\Sigma x = \sigma^{2}(x)$$

 $\Rightarrow$  The Cholesky trick has been used by Gonzalvez *et al.* (2019) for solving trend-following strategies using the ADMM algorithm in the context of Bayesian learning

Defining the optimization problem of the robo-advisor Algorithms for solving the robo-advisor allocation problem Algorithms for calibrating the robo-advisor allocation problem

### Proximal operator

#### Definition

The proximal operator  $\mathbf{prox}_f(v)$  of the function f(x) is defined by:

$$prox_{f}(v) = x^{\star} = argmin_{x}\left\{f(x) + \frac{1}{2}||x - v||_{2}^{2}\right\}$$

If  $f(x) = -\ln x$ , we have:

$$f(x) + \frac{1}{2} \|x - v\|_{2}^{2} = -\ln x + \frac{1}{2} (x - v)^{2} = -\ln x + \frac{1}{2} x^{2} - xv + \frac{1}{2} v^{2}$$

The first-order condition is  $-x^{-1} + x - v = 0$ . It follows that:

$$\mathbf{prox}_f(v) = \frac{v + \sqrt{v^2 + 4}}{2}$$
  
If  $f(x) = -\lambda \sum_{i=1}^n \ln x_i$ , we have  $(\mathbf{prox}_f(v))_i = \frac{v_i + \sqrt{v_i^2 + 4\lambda}}{2}$ 

Defining the optimization problem of the robo-advisor Algorithms for solving the robo-advisor allocation problem Algorithms for calibrating the robo-advisor allocation problem

### An example of proximal operator

We consider the following optimization problem:

$$x^{\star} = \arg\min f(x) - \lambda \sum_{i=1}^{n} \ln x_{i}$$

We set z = x and  $g(z) = -\lambda \sum_{i=1}^{n} \ln x_i$ . The ADMM algorithm becomes

$$x^{(k)} = \arg\min\left\{f(x) + \frac{\varphi}{2} \left\|x - z^{(k-1)} + u^{(k-1)}\right\|_{2}^{2}\right\}$$
  

$$v^{(k)} = x^{(k)} + u^{(k-1)}$$
  

$$z^{(k)} = \frac{v^{(k)} + \sqrt{v^{(k)} \odot v^{(k)} + 4\lambda}}{2}$$
  

$$u^{(k)} = u^{(k-1)} + \left(x^{(k)} - z^{(k)}\right)$$

If f(x) is a quadratic function, the x-step is straightforward (e.g. the ERC portfolio)

Defining the optimization problem of the robo-advisor Algorithms for solving the robo-advisor allocation problem Algorithms for calibrating the robo-advisor allocation problem

### Proximal operators and projections

If we assume that  $f(x) = \mathbb{1}_{\Omega}(x)$  where  $\Omega$  is a convex set, we have:

$$\operatorname{prox}_{f}(v) = \operatorname{arg\,min}_{x}\left\{\mathbb{1}_{\Omega}(x) + \frac{1}{2} \|x - v\|_{2}^{2}\right\} = \mathscr{P}_{\Omega}(v)$$

where  $\mathscr{P}_{\Omega}(v)$  is the standard projection. Parikh and Boyd (2014) show that:

Ω	$\mathscr{P}_{\Omega}(v)$	Ω	$\mathscr{P}_{\Omega}(v)$
Ax = B	$v - A^{\dagger}(Av - B)$	$c^{\top}x \leqslant d$	$v - rac{(c^{ op}v - d)_+}{\ c\ _2^2}c$
$a^{\top}x = b$	$v - rac{\left( a^ op v - b  ight)}{\left\  a  ight\ _2^2} a$	$x^{-} \leqslant x \leqslant x^{+}$	$\mathscr{T}(\mathbf{v};\mathbf{x}^{-},\mathbf{x}^{+})$

where  $\mathscr{T}(v; x^-, x^+)$  is the truncation operator

Defining the optimization problem of the robo-advisor Algorithms for solving the robo-advisor allocation problem Algorithms for calibrating the robo-advisor allocation problem

#### Norm constraints

We have  $\operatorname{prox}_{\lambda \max}(v) = \min(v, s^*)$  where  $s^*$  is given by:

$$s^{\star} = \left\{s \in \mathbb{R}: \sum_{i=1}^n (v_i - s)_+ = \lambda
ight\}$$

If f(x) is a  $L_p$ -norm function and  $\mathscr{B}_p(c,\lambda)$  is the  $L_p$ -ball with center c and radius  $\lambda$ , we have:

$$\begin{array}{c|c} p & \operatorname{prox}_{\lambda f}(v) & \mathscr{P}_{\mathscr{B}_{p}(\mathbf{0}_{n},\lambda)}(v) \\ \hline p = 1 & S_{\lambda}(v) = (|v| - \lambda \mathbf{1})_{+} \odot \operatorname{sign}(v) & v - \operatorname{prox}_{\lambda \max}(|v|) \odot \operatorname{sign}(v) \\ p = 2 & \left(1 - \frac{1}{\max(\lambda, \|v\|_{2})}\right) v & v - \operatorname{prox}_{\lambda\|\cdot\|_{2}}(|v|) \\ p = \infty & \operatorname{prox}_{\lambda \max}(|v|) \odot \operatorname{sign}(v) & \mathscr{T}(v; -\lambda, \lambda) \end{array}$$

In the case where the center c is not equal to  $\mathbf{0}_n$ , we have:

$$\mathscr{P}_{\mathscr{B}_{p}(c,\lambda)}(v) = \mathscr{P}_{\mathscr{B}_{p}(\mathbf{0}_{n},\lambda)}(v-c) + c$$

Defining the optimization problem of the robo-advisor Algorithms for solving the robo-advisor allocation problem Algorithms for calibrating the robo-advisor allocation problem

#### ADMM and constraints

We consider the following optimization problem:

$$x^{\star} = rgmin f(x)$$
 s.t.  $x \in \Omega$ 

where  $\Omega$  is a complex set of constraints:

$$\Omega = \Omega_1 \cap \Omega_2 \cap \cdots \Omega_m$$

We set z = x and  $g(z) = \mathbb{1}_{\Omega}(z)$ . The ADMM algorithm becomes

$$\begin{aligned} x^{(k)} &= \arg\min\left\{f(x) + \frac{\varphi}{2} \left\|x - z^{(k-1)} + u^{(k-1)}\right\|_{2}^{2}\right\} \\ v^{(k)} &= x^{(k)} + u^{(k-1)} \\ z^{(k)} &= \mathscr{P}_{\Omega}\left(v^{(k)}\right) \\ u^{(k)} &= u^{(k-1)} + \left(x^{(k)} - z^{(k)}\right) \end{aligned}$$

The question is how to compute  $\mathscr{P}_{\Omega}(v)$ 

Defining the optimization problem of the robo-advisor Algorithms for solving the robo-advisor allocation problem Algorithms for calibrating the robo-advisor allocation problem

# Dykstra's algorithm

We consider the proximal problem  $x^* = \mathbf{prox}_f(v)$  where  $f(x) = \mathbb{1}_{\Omega}(x)$  and:

 $\Omega = \Omega_1 \cap \Omega_2 \cap \cdots \cap \Omega_m$ 

The Dykstra's algorithm is:

• The *x*-update is:

$$x^{(k)} = \mathscr{P}_{\Omega_{\mathrm{mod}(k,m)}}\left(x^{(k-1)} + z^{(k-m)}\right)$$

O The z-update is:

$$z^{(k)} = x^{(k-1)} + z^{(k-m)} - x^{(k)}$$

where  $x^{(0)} = v$ ,  $z^{(k)} = \mathbf{0}_n$  for k < 0 and mod(k, m) denotes the modulo operator taking values in  $\{1, \ldots, m\}$ 

Defining the optimization problem of the robo-advisor Algorithms for solving the robo-advisor allocation problem Algorithms for calibrating the robo-advisor allocation problem

# Dykstra's algorithm

Successive projections of  $\mathscr{P}_{\Omega_k}(x^{(k-1)})$  does not work!

Successive projections of  $\mathscr{P}_{\Omega_k}(x^{(k-1)}+z^{(k-m)})$  does work!

Defining the optimization problem of the robo-advisor Algorithms for solving the robo-advisor allocation problem Algorithms for calibrating the robo-advisor allocation problem

# Application to the mean-variance optimization with the mixed $L_1 - L_2$ penalty

The Markowitz portfolio optimization problem becomes:

$$x^{\star} = \arg \min \frac{1}{2} x^{\top} \Sigma x - \gamma x^{\top} \mu + \frac{1}{2} \rho_2 \| \Gamma_2 (x - x_0) \|_2^2 + \rho_1 \| \Gamma_1 (x - x_0) \|_1$$
  
s.t.  $x \in \Omega$ 

Defining the optimization problem of the robo-advisor Algorithms for solving the robo-advisor allocation problem Algorithms for calibrating the robo-advisor allocation problem

# Solving the mixed penalty problem with ADMM

If  $\Omega$  is a set of linear constraints (Ax = B,  $Cx \ge D$ ,  $x^- \le x \le x^+$ ), the mixed penalty problem can be written as:

$$\{x^*, z^*\} = \arg\min f(x) + g(z)$$
  
s.t.  $x - z = \mathbf{0}$ 

where:

$$f(x) = \frac{1}{2}x^{\top}\Sigma x - \gamma x^{\top}\mu + \frac{1}{2}\rho_2 \|\Gamma_2(x - x_0)\|_2^2 + \mathbb{1}_{\Omega}(x)$$

and:

$$g(z) = \rho_1 \|\Gamma_1(z - x_0)\|_1$$

The ADMM algorithm is implemented as follows:

the x-step is a QP problem

 $\bigcirc$  the z-step is the  $L_1$  projection (thresholding operator of the lasso proximal operator)

Defining the optimization problem of the robo-advisor Algorithms for solving the robo-advisor allocation problem Algorithms for calibrating the robo-advisor allocation problem

# Solving the mixed penalty problem with the Dykstra's algorithm

If  $\boldsymbol{\Omega}$  is more complex, the mixed penalty problem can be written as:

$$\{x^{\star}, z^{\star}\} = \arg\min f(x) + g(z)$$
  
s.t.  $x - z = \mathbf{0}_n$ 

where:

$$f(x) = \frac{1}{2}x^{\top}\Sigma x - \gamma x^{\top}\mu + \frac{1}{2}\rho_2 \|\Gamma_2(x - x_0)\|_2^2 \propto \frac{1}{2}x^{\top} \left(\Sigma + \rho_2 \Gamma_2^{\top}\Gamma_2\right) x - x^{\top} \left(\gamma \mu + \rho_2 \Gamma_2^{\top}\Gamma_2 x_0\right)$$

and:

$$g(z) = \mathbb{1}_{\Omega}(z) + \rho_1 \|\Gamma_1(z - x_0)\|_1$$

The ADMM algorithm is implemented as follows:

• the *x*-step is:

$$x^{(k)} = \left(\Sigma + \rho_2 \Gamma_2^\top \Gamma_2 + \frac{\varphi}{2} I_n\right)^{-1} \left(\gamma \mu + \rho_2 \Gamma_2^\top \Gamma_2 x_0 + \varphi \left(z^{(k-1)} - u^{(k-1)}\right)\right)$$

the z-step is given by the Dykstra's algorithm

Defining the optimization problem of the robo-advisor Algorithms for solving the robo-advisor allocation problem Algorithms for calibrating the robo-advisor allocation problem

#### Back to optimization problem of the robo-advisor

We have:

$$x_{t+1}^{\star} = \arg\min\varphi_{\mathrm{MV}}\left(x\right) + \varphi_{L_{2}}\left(x\right) + \mathbf{1}_{\Omega}\left(x\right) + \varphi_{L_{1}}\left(x\right) - \lambda\sum_{i=1}^{n}b_{i}\ln x_{i}$$

where:

$$\begin{split} \varphi_{\rm MV}(x) &= \frac{1}{2} (x-b)^{\top} \Sigma_t (x-b) - \gamma (x-b)^{\top} \mu_t \\ \varphi_{L_1}(x) &= \tilde{\rho}_1 \left\| \tilde{\Gamma}_1 (x-\tilde{x}) \right\|_1 + \rho_1 \left\| \Gamma_1 (x-x_t) \right\|_1 \\ \varphi_{L_2}(x) &= \frac{1}{2} \tilde{\rho}_2 \left\| \tilde{\Gamma}_2 (x-\tilde{x}) \right\|_2^2 + \frac{1}{2} \rho_2 \left\| \Gamma_2 (x-x_t) \right\|_2^2 \end{split}$$

The ADMM algorithm is implemented as follows:

$$\{x^{\star}, z^{\star}\} = \arg\min f(x) + g(z)$$
  
s.t.  $x - z = \mathbf{0}$ 

Defining the optimization problem of the robo-advisor Algorithms for solving the robo-advisor allocation problem Algorithms for calibrating the robo-advisor allocation problem

#### Solving the optimization problem of the robo-advisor

General case:

solved by ADMM 
$$\longleftarrow \left\{ \begin{array}{ll} f(x) = \varphi_{\text{MV}}(x) + \varphi_{L_2}(x) - \lambda \sum_{i=1}^n b_i \ln x_i & \longrightarrow \\ g(z) = \varphi_{L_1}(x) + \mathbf{1}_{\Omega}(x) & \longrightarrow \\ \end{array} \right. \text{ solved by CCD}$$

or:

Ω is a set of linear constraints:

solved by ADMM 
$$\longleftarrow \begin{cases} f(x) = \varphi_{MV}(x) + \varphi_{L_2}(x) + \mathbf{1}_{\Omega}(x) & \longrightarrow \text{ solved by QP} \\ g(z) = \varphi_{L_1}(x) - \lambda \sum_{i=1}^n b_i \ln x_i & \longrightarrow \text{ solved by CCD} \end{cases}$$

or:

solved by ADMM 
$$\leftarrow \left\{ \begin{array}{ccc} f\left(x\right) = \varphi_{\text{MV}}\left(x\right) + \varphi_{L_{2}}\left(x\right) + \varphi_{L_{1}}\left(x\right) + \mathbf{1}_{\Omega}\left(x\right) & \longrightarrow & \text{solved by Augmented QF} \\ g\left(z\right) = -\lambda \sum_{i=1}^{n} b_{i} \ln x_{i} & \longrightarrow & \text{solved by PO} \end{array} \right.$$

O risk budgeting:

solved by ADMM 
$$\longleftarrow \left\{ \begin{array}{cc} f(x) = \varphi_{\mathrm{MV}}(x) + \varphi_{L_2}(x) + \mathbf{1}_{\Omega}(x) & \longrightarrow \text{ solved by QP} \\ g(z) = \varphi_{L_1}(x) & \longrightarrow \text{ solved by PO} \end{array} \right.$$

Thierry Roncalli How Machine Learning Can Improve Portfolio Allocation of Robo-Advisors

Defining the optimization problem of the robo-advisor Algorithms for solving the robo-advisor allocation problem Algorithms for calibrating the robo-advisor allocation problem

# Calibrating the robo-advisor allocation problem

How to calibrate the hyperparameters in a systematic way?

- The covariance matrix  $\Sigma_t$  (e.g. the length of the window)
- The vector of expected returns  $\mu_t$  (e.g. the length of the moving average, the importance of the views in a Black-Litterman framework, etc.)
- The  $L_1$  shrinkage parameters (e.g.  $ho_1$ ,  $ilde{
  ho}_1$ ,  $\Gamma_1$  and  $ilde{\Gamma}_1$ )
- The  $L_2$  shrinkage parameters (e.g.  $\rho_2$ ,  $\tilde{\rho}_2$ ,  $\Gamma_2$  and  $\tilde{\Gamma}_2$ )
- The turnover parameter
- The logarithmic barrier penalization  $\lambda$
- Etc.

 $\Rightarrow$  Global optimization

Defining the optimization problem of the robo-advisor Algorithms for solving the robo-advisor allocation problem Algorithms for calibrating the robo-advisor allocation problem

#### Calibrating the robo-advisor allocation problem

#### What can we do in the case of black-box functions?

- Grid approach (combinatorial problem)
- Stochastic optimization (Monte Carlo sampling)
- Bayesian optimization (Močkus theory)

Defining the optimization problem of the robo-advisor Algorithms for solving the robo-advisor allocation problem Algorithms for calibrating the robo-advisor allocation problem

#### Gaussian process

#### Definition

A Gaussian process (GP) is a collection  $\{f(x), x \in \mathscr{X}\}$  such that for any  $n \in \mathbb{N}$  and  $x_1, \ldots, x_n \in \mathscr{X}$ , the random vector  $(f(x_1), \ldots, f(x_n))$  has a joint multivariate Gaussian distribution which is characterized by its mean function:

 $m(x) = \mathbb{E}\left[f(x)\right]$ 

and its covariance function:

$$\begin{aligned} \mathscr{K}\left(x,x'\right) &= \operatorname{cov}\left(f\left(x\right),f\left(x'\right)\right) \\ &= \mathbb{E}\left[\left(f\left(x\right)-m(x)\right)\left(f\left(x'\right)-m\left(x'\right)\right)\right] \end{aligned}$$

Defining the optimization problem of the robo-advisor Algorithms for solving the robo-advisor allocation problem Algorithms for calibrating the robo-advisor allocation problem

# Why modeling with GPs?

- The Gaussian process is a non-parametric and probabilistic model of a nonlinear function:
  - Non-parametric  $\Rightarrow$  does not rely on any particular parametric functional form to be postulated
  - $\bullet~\mbox{Probabilistic}$   $\Rightarrow$  takes uncertainty into account in every aspect of the model
- Learn from few data
- Has attractive analytical properties
- Be a natural part of Bayesian framework, making modeling assumptions explicit
- Provide uncertainty quantification

Defining the optimization problem of the robo-advisor Algorithms for solving the robo-advisor allocation problem Algorithms for calibrating the robo-advisor allocation problem

### Covariance functions

- The covariance function determines properties of GPs: regularity, lengthscale, periodicity, etc.
- Usual covariance kernels
  - SE kernel

$$\mathscr{K}_{\mathrm{SE}}\left(x,x'
ight) = \sigma^{2}\exp\left(-rac{1}{2}\left(x-x'
ight)^{\top}\Sigma\left(x-x'
ight)
ight)$$

• Brownian motion kernel

$$\mathscr{K}_{\mathrm{BM}}\left(x,x'\right) = \min\left(x,x'\right)$$

- Linear kernel:  $\mathscr{K}(x, x') = x^{\top}x'$  (Bayesian linear regression)
- Matern32, Rational Quadratic, Periodic, etc.
- Kernel cooking
  - Space-time mixing

$$\mathscr{K}\left(\left(x,t\right),\left(x',t'\right)\right) = \mathscr{K}_{\text{Time}}\left(t,t'\right) \cdot \mathscr{K}_{\text{Space}}\left(x,x'\right)$$

•  $\mathscr{K}_{SE} + \mathscr{K}_{Linear} \cdot \mathscr{K}_{Matern32}$ 

Defining the optimization problem of the robo-advisor Algorithms for solving the robo-advisor allocation problem Algorithms for calibrating the robo-advisor allocation problem

#### Bayesian approach to machine learning

- Sormulate our knowledge about the situation probabilistically
- Obtaine a model that expresses qualitative aspects of our knowledge (eg, forms of distributions, independence assumptions). The model will have some unknown parameters
- Specify a prior probability distribution for these unknown parameters that expresses our beliefs about which values are more or less likely, before seeing the data
- Gather data
- Compute the posterior probability distribution for the parameters, given the observed data. Use this posterior distribution to:
  - Reach scientific conclusions, properly accounting for uncertainty
  - Make predictions by averaging over the posterior distribution
  - Make decisions so as to minimize posterior expected loss

From Radford Neal.

Defining the optimization problem of the robo-advisor Algorithms for solving the robo-advisor allocation problem Algorithms for calibrating the robo-advisor allocation problem

#### **Bayesian** inference

- Place a prior probability distribution  $p(\theta)$
- Choose a statistical model  $p(x \mid \theta)$  that reflects our beliefs about x given  $\theta$
- Observe samples  $X = (X_1, ..., X_n)$
- Update probability distribution  $p(\theta | X_1, ..., X_n)$  with Bayes' theorem:

$$\mathsf{Posterior} = rac{\mathsf{Likelihood} imes \mathsf{Prior}}{\mathsf{Marginal Likelihood}} \Leftrightarrow p( heta \mid X) = rac{p(X \mid heta) p( heta)}{p(X)}$$

Defining the optimization problem of the robo-advisor Algorithms for solving the robo-advisor allocation problem Algorithms for calibrating the robo-advisor allocation problem

#### Application to Gaussian processes

#### Gaussian process regression

The posterior of a GP is a GP. The posterior at points  $x^*$  is:

$$f(x^{\star} \mid x, y) \sim \mathcal{N}(m(x^{\star} \mid x, y), \mathcal{K}(x^{\star}, x^{\star} \mid x, y))$$

where  $m(x^* | x, y)$  is the mean vector of the posterior distribution:

$$m(x^{\star} \mid x, y) = m(x^{\star}) + \mathscr{K}(x^{\star}, x) \mathscr{K}(x, x)^{-1}(y - m(x))$$

and the covariance matrix  $\mathscr{K}(x^*, x^* \mid x, y)$  is the *Schur's complement* of the prior:

$$\mathscr{K}(x^{\star}, x^{\star} \mid x, y) = \mathscr{K}(x^{\star}, x^{\star}) - \mathscr{K}(x^{\star}, x) \mathscr{K}(x, x)^{-1} \mathscr{K}(x, x^{\star})$$

 $\Rightarrow$  The prediction is the conditional expectation:

$$\hat{y}^{\star} = m(x^{\star} \mid x, y)$$

Defining the optimization problem of the robo-advisor Algorithms for solving the robo-advisor allocation problem Algorithms for calibrating the robo-advisor allocation problem

#### Practice of Gaussian processes

We generally assume that:

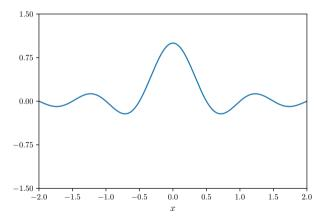
- $m(x) = \mathbf{0}_n$
- $m(x^{\star}) = \mathbf{0}_{n^{\star}}$
- $\Rightarrow$  The conditional expectation reduces to:

$$m(x^{\star} \mid x, y) = \mathscr{K}(x^{\star}, x) \mathscr{K}(x, x)^{-1} y$$

Defining the optimization problem of the robo-advisor Algorithms for solving the robo-advisor allocation problem Algorithms for calibrating the robo-advisor allocation problem

#### Bayesian inference of GP

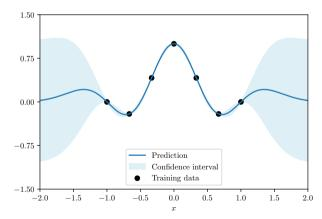
#### Figure: Function sinc(2x)



Defining the optimization problem of the robo-advisor Algorithms for solving the robo-advisor allocation problem Algorithms for calibrating the robo-advisor allocation problem

#### Bayesian inference of GP

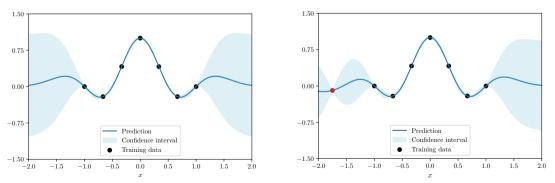
#### Figure: Posterior distribution of the sample with the $\mathscr{K}_{SE}$ kernel



Online learning

Defining the optimization problem of the robo-advisor Algorithms for solving the robo-advisor allocation problem Algorithms for calibrating the robo-advisor allocation problem

# Figure: Prior distribution with the previous training data

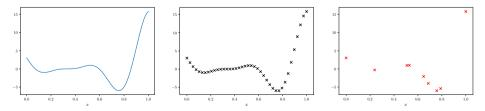


# Figure: Posterior distribution with a new observation

Defining the optimization problem of the robo-advisor Algorithms for solving the robo-advisor allocation problem Algorithms for calibrating the robo-advisor allocation problem

#### General principle of Bayesian optimization

- **Bayesian optimization** = Method for the global optimization of multi-modal, computationally expensive black box functions
- **Goal**: optimize (minimize) a function f(x) on some bounded set  $\mathscr{X}$  such that:
  - We don't know the analytical expression of f
  - We don't have access to gradients
  - Computing *f*(*x*) for a given *x* is expensive (time and/or money, for instance deep learning on AWS Servers)
  - The dimension problem is high (more than two hyperparameters)  $\Rightarrow$  combinatorial issue



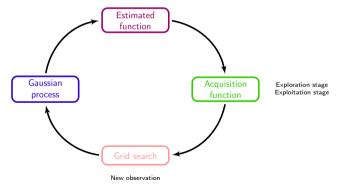
Defining the optimization problem of the robo-advisor Algorithms for solving the robo-advisor allocation problem Algorithms for calibrating the robo-advisor allocation problem

### General principle of Bayesian optimization

The underlying idea of Bayesian optimization is to:

- estimate the unknown objective function and,
- e build the optimal grid search

BO produces an iterative solution:



Defining the optimization problem of the robo-advisor Algorithms for solving the robo-advisor allocation problem Algorithms for calibrating the robo-advisor allocation problem

### Probabilistic surrogate and acquisition function

- Bayesian optimization consists of two parts:
  - Probabilistic surrogate

The approximation of the objective function is called a surrogate model<sup>3</sup>

#### Acquisition function

Acquisition functions can be interpreted in the framework of Bayesian decision theory as evaluating an expected maximal gain associated with evaluating f at a point x

<sup>&</sup>lt;sup>3</sup>Gaussian processes are a popular surrogate model for Bayesian optimization because the GP posterior is still a multivariate normal distribution

Defining the optimization problem of the robo-advisor Algorithms for solving the robo-advisor allocation problem Algorithms for calibrating the robo-advisor allocation problem

#### Acquisition function

f(x) has a Gaussian process prior and we observe samples of the form  $\{(x_i, y_i)\}_{i=1}^n$  where  $y_i = f(x_i) + \varepsilon_i$ ,  $\varepsilon_i \sim \mathcal{N}(0, \sigma_{\varepsilon}^2)$ . For a new observation  $x^*$ , the posterior probability distribution is:

$$f(x^{\star} | x, y) \sim \mathcal{N}\left(\hat{m}_n(x^{\star}), \hat{\mathcal{K}}_n(x^{\star}, x^{\star})\right)$$

We note  $\mathcal{D}_n$  the augmented data with the GP:

$$\mathscr{D}_n = \left\{ \left( x_i, y_i, \hat{f}_i(x_i) \right) \right\}_{i=1}^n$$

Let  $\mathscr{U}_n(x^*)$  be the **acquisition function** based on  $\mathscr{D}_n$ . The Bayesian optimization consists then in finding the new optimal point  $x_{n+1} \in \mathscr{X}$  such that:

$$x_{n+1} = \arg \max \mathscr{U}_n(x^*)$$

Defining the optimization problem of the robo-advisor Algorithms for solving the robo-advisor allocation problem Algorithms for calibrating the robo-advisor allocation problem

#### Improvement-based acquisition function

#### Improvement

Let  $f_n(\varkappa_n^*)$  be the current optimal value among *n* samples drawn from f(x):

 $\varkappa_{n}^{\star} = \arg \max_{\varkappa \in x} f(\varkappa)$ 

Let  $x_{n+1}$  be the next point to be evaluated in order to improve this value. We define the improvement  $\Delta_n(x^*)$  as follows:

$$\Delta_n(x^{\star}) = \max\left(\hat{f}_n(x^{\star}) - f_n(\varkappa_n^{\star}), 0\right)$$

 $\Rightarrow$  Kushner (1964) proposes to maximize the probability of a positive improvement:

$$\Pr\left\{\Delta_n(x^*) > 0\right\} = \Pr\left\{\hat{f}_n(x^*) > f_n(\varkappa_n^*)\right\} = \Phi\left(\frac{\hat{m}_n(x^*) - f_n(\varkappa_n^*)}{\sqrt{\hat{\mathscr{K}}_n(x^*, x^*)}}\right)$$

Defining the optimization problem of the robo-advisor Algorithms for solving the robo-advisor allocation problem Algorithms for calibrating the robo-advisor allocation problem

#### Improvement-based acquisition function

Močkus (1975) proposes to take into account the expected value of improvement:

$$\mathrm{EI}_n(x^{\star}) = \mathbb{E}\left[\Delta_n(x^{\star})\right]$$

In the GP framework, we obtain:

$$\begin{aligned} \mathrm{EI}_{n}(x^{\star}) &= (\hat{m}_{n}(x^{\star}) - f_{n}(\varkappa_{n}^{\star})) \Phi\left(\frac{\hat{m}_{n}(x^{\star}) - f_{n}(\varkappa_{n}^{\star})}{\sqrt{\hat{\mathscr{K}}_{n}(x^{\star},x^{\star})}}\right) + \\ &\sqrt{\hat{\mathscr{K}}_{n}(x^{\star},x^{\star})} \phi\left(\frac{\hat{m}_{n}(x^{\star}) - f_{n}(\varkappa_{n}^{\star})}{\sqrt{\hat{\mathscr{K}}_{n}(x^{\star},x^{\star})}}\right) \end{aligned}$$

Defining the optimization problem of the robo-advisor Algorithms for solving the robo-advisor allocation problem Algorithms for calibrating the robo-advisor allocation problem

# Bayesian Optimization Algorithm

#### BO algorithm

We initialize the data sample  $\mathscr{D}_1$  and the vector  $\theta_1$  of hyperparameters for n = 1, 2, ... do Find the optimal value  $x_{n+1} \in \mathscr{X}$  of the utility maximization problem:

$$x_{n+1} = rg\max \mathscr{U}_n(x^{\star})$$

Update the data:

$$\mathscr{D}_{n+1} \leftarrow \mathscr{D}_n \cup \left\{ \left( x_{n+1}, y_{n+1}, \hat{f}_{n+1}(x_{n+1}) \right) \right\}$$

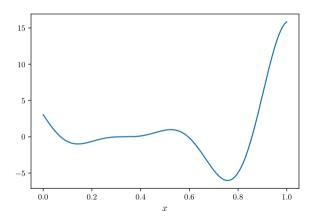
Update the hyperparameter vector  $\theta_{n+1}$  of the kernel function end for

**return**  $\mathscr{D}_n$  and  $\theta_n$ 

Defining the optimization problem of the robo-advisor Algorithms for solving the robo-advisor allocation problem Algorithms for calibrating the robo-advisor allocation problem

#### Example of Bayesian optimization

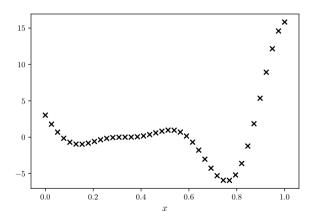
Figure: Objective function of the minimization problem



Defining the optimization problem of the robo-advisor Algorithms for solving the robo-advisor allocation problem Algorithms for calibrating the robo-advisor allocation problem

# Example of Bayesian optimization

#### Figure: Grid search



Defining the optimization problem of the robo-advisor Algorithms for solving the robo-advisor allocation problem Algorithms for calibrating the robo-advisor allocation problem

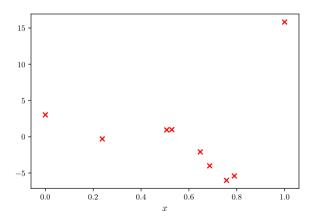
# Example of Bayesian optimization



Defining the optimization problem of the robo-advisor Algorithms for solving the robo-advisor allocation problem Algorithms for calibrating the robo-advisor allocation problem

# Example of Bayesian optimization

#### Figure: Bayesian grid



Defining the optimization problem of the robo-advisor Algorithms for solving the robo-advisor allocation problem Algorithms for calibrating the robo-advisor allocation problem

#### Building a self-automated trend-following strategy

We apply Bayesian optimization to the online calibration of the following trend-following strategy:

$$\begin{array}{ll} x_t^\star & = & \arg\min_x - x^\top \hat{\mu}_t + \lambda_t \, \|x - x_{t-1}\|_2^2 \\ \text{s.t.} & \sigma_t \left( x \right) \leq \bar{\sigma} \end{array}$$

where  $\hat{\mu}_t$  is the estimated vector of expected returns at time t,  $\sigma_t(x) = \sqrt{x^{\top} \hat{\Sigma}_t x}$  is the portfolio volatility estimated at time t and  $\bar{\sigma}$  is the target volatility of the trend-following strategy

Defining the optimization problem of the robo-advisor Algorithms for solving the robo-advisor allocation problem Algorithms for calibrating the robo-advisor allocation problem

# Building a self-automated trend-following strategy

#### Traditional CTA strategy

- $\lambda_t$  is constant (e.g. 10%)
- Constant moving window length for estimating  $\hat{\mu}_t$  (e.g. 3M or 12M)
- Constant moving window length for estimating  $\hat{\Sigma}_t$  (e.g. 12M)

#### $\Rightarrow$ Two problems:

- The optimization stage  $(x_t^{\star})$ , which is solved by using ADMM and the Cholesky trick
- The calibration stage (λ<sub>t</sub>, moving window length of μ̂<sub>t</sub> and Σ̂<sub>t</sub>), which is solved by using BO

Defining the optimization problem of the robo-advisor Algorithms for solving the robo-advisor allocation problem Algorithms for calibrating the robo-advisor allocation problem

# Building a self-automated trend-following strategy

#### Setup

- The trends are computed using a moving-average estimator where  $\ell_t(\mu)$  is the window length of the MA estimator
- The covariance matrix is estimated using the empirical estimator, which window length is denoted by  $\ell_t(\Sigma)$
- The portfolio is rebalanced every week
- Hyperparameters
  - the parameter  $\lambda_t$  that controls the turnover between two rebalancing dates
  - the window length  $\ell_t(\mu)$  that controls the estimation of trends
  - the time horizon  $\ell_t(\Sigma)$  that measures the risk of the assets
- BO objective function: cumulative return over a 2-year backtest

Defining the optimization problem of the robo-advisor Algorithms for solving the robo-advisor allocation problem Algorithms for calibrating the robo-advisor allocation problem

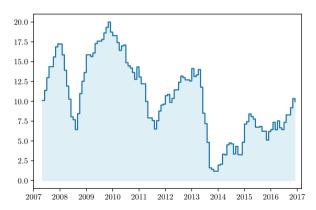
# Results of Bayesian optimization

- Most of the time, the optimal window  $\ell_t(\mu)$  is high and equal to 18 months on average
- After the Global Financial Crisis of 2008, its value is dramatically reduced (short-term momentum preferred)
- Regularization hyperparameter  $\lambda_t$  and covariance window  $\ell_t(\mu)$  show a positive correlation with VIX<sub>t</sub> while the opposite is true for trend window

Defining the optimization problem of the robo-advisor Algorithms for solving the robo-advisor allocation problem Algorithms for calibrating the robo-advisor allocation problem

### Results of Bayesian optimization

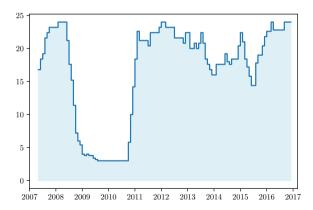
Figure: BO calibrated ridge penalization  $\lambda_t$  (in %)



Defining the optimization problem of the robo-advisor Algorithms for solving the robo-advisor allocation problem Algorithms for calibrating the robo-advisor allocation problem

### Results of Bayesian optimization

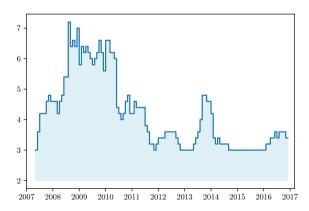
Figure: BO calibrated return window length  $\ell_t(\mu)$  (in months)



Defining the optimization problem of the robo-advisor Algorithms for solving the robo-advisor allocation problem Algorithms for calibrating the robo-advisor allocation problem

### Results of Bayesian optimization

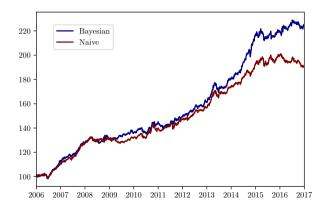
Figure: BO calibrated covariance window length  $\ell_t(\Sigma)$  (in months)



Defining the optimization problem of the robo-advisor Algorithms for solving the robo-advisor allocation problem Algorithms for calibrating the robo-advisor allocation problem

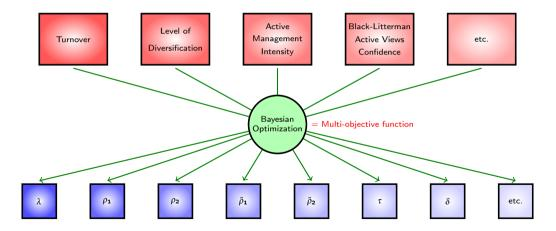
### Results of Bayesian optimization

#### Figure: Cumulated performance



Defining the optimization problem of the robo-advisor Algorithms for solving the robo-advisor allocation problem Algorithms for calibrating the robo-advisor allocation problem

### Applying Bayesian optimization to the robo-advisor calibration problem



- QP algorithm = universal algorithm in MVO-type asset allocation problems
- Robo-advisors require to solve more complex asset allocation optimization problems
- The optimization step can be achieved by considering numerical algorithms that have been successful in machine learning
  - CCD
  - admm
  - Proximal operators
  - Oykstra's algorithm
- The calibration step can be achieved by considering Bayesian optimization and Gaussian processes

The second step is the tricky part when building self-automated robo-advisors...

• Next step: learning...

### References I



#### Bourgeron, T., Lezmi, E., and Roncalli, T. (2018)

Robust Asset Allocation for Robo-Advisors, arXiv, arxiv.org/abs/1902.07449.



#### Dykstra, R.L. (1983)

An Algorithm for Restricted Least Squares Regression, Journal of the American Statistical Association, 78(384), pp. 837-842.



#### Boyd, S., Parikh, N., Chu, E., Peleato, B., and Eckstein, J. (2010)

Distributed Optimization and Statistical Learning via the Alternating Direction Method of Multipliers, Foundations and Trends® in Machine learning, 3(1), pp. 1-122.



#### Gabay, D., and Mercier, B. (1976)

A Dual Algorithm for the Solution of Nonlinear Variational Problems via Finite Element Approximation, *Computers & Mathematics with Applications*, 2(1), pp. 17-40.



#### Gonzalvez, J., Lezmi, E., Roncalli, T., and Xu, J. (2019)

Financial Applications of Gaussian Processes and Bayesian Optimization, arXiv, arxiv.org/abs/1903.04841.



#### Griveau-Billion, T., Richard, J-C., and Roncalli, T. (2013)

A Fast Algorithm for Computing High-dimensional Risk Parity Portfolios, SSRN, www.ssrn.com/abstract=2325255.

### References II



#### Markowitz H. (1952)

Portfolio Selection, Journal of Finance, 7(1), pp. 77-91.



#### Markowitz H. (1956)

The Optimization of a Quadratic Function Subject to Linear Constraints, Naval Research Logistics Quarterly, 3(1-2), pp. 111-133.



#### Nesterov, Y. (2012)

Efficiency of Coordinate Descent Methods on Huge-scale Optimization Problems, *SIAM Journal on Optimization*, 22(2), pp. 341-362.



#### Parikh, N., and Boyd, S. (2014)

Proximal Algorithms, Foundations and Trends® in Optimization, 1(3), pp. 127-239.

#### Richard, J-C., and Roncalli, T. (2015)

Smart Beta: Managing Diversification of Minimum Variance Portfolios, in Jurczenko, E. (Ed.), Risk-based and Factor Investing, ISTE Press – Elsevier.

#### Richard, J-C., and Roncalli, T. (2019)

Constrained Risk Budgeting Portfolios: Theory, Algorithms, Applications & Puzzles, *arXiv*, arxiv.org/abs/1902.05710.

### References III



#### Roncalli, T. (2013)

Introduction to Risk Parity and Budgeting, Chapman & Hall/CRC Financial Mathematics Series.



#### Scherer B. (2007)

Portfolio Construction & Risk Budgeting, Third edition, Risk Books.



#### Tibshirani, R. (1996)

Regression Shrinkage and Selection via the Lasso, Journal of the Royal Statistical Society B, 58(1), pp. 267-288.



#### Tibshirani, R.J. (2017)

Dykstra's Algorithm, ADMM, and Coordinate Descent: Connections, Insights, and Extensions, in Guyon, I., Luxburg, U.V., Bengio, S., Wallach, H., Fergus, R., Vishwanathan, S., and Garnett, R. (Eds), *Advances in Neural Information Processing Systems*, 30, pp. 517-528.



#### Tseng, P. (2001)

Convergence of a Block Coordinate Descent Method for Nondifferentiable Minimization, *Journal of Optimization Theory and Applications*, 109(3), pp. 475-494.

Hedging is the key concept of Markowitz diversification What is the impact of adding constraints? Analysis of Black-Litterman regularization Example of Bayesian optimization

### Precision matrix and hedging portfolios

We consider the following regression model:

$$R_{i,t} = \beta_0 + \beta_i^\top R_t^{(-i)} + \varepsilon_{i,t}$$

- $R_t^{(-i)}$  denotes the vector of asset returns  $R_t$  excluding the *i*<sup>th</sup> asset
- $\varepsilon_{i,t} \sim \mathcal{N}(0, s_i^2)$
- $\mathscr{R}_i^2$  is the *R*-squared of the linear regression

#### Precision matrix

Stevens (1998) shows that the precision matrix is given by:

$$\mathscr{I}_{i,i} = \frac{1}{\hat{\sigma}_i^2 \left(1 - \mathscr{R}_i^2\right)} \text{ and } \mathscr{I}_{i,j} = -\frac{\hat{\beta}_{i,j}}{\hat{\sigma}_i^2 \left(1 - \mathscr{R}_i^2\right)} = -\frac{\hat{\beta}_{j,i}}{\hat{\sigma}_j^2 \left(1 - \mathscr{R}_j^2\right)}$$

Hedging is the key concept of Markowitz diversification What is the impact of adding constraints? Analysis of Black-Litterman regularization Example of Bayesian optimization

### Precision matrix and hedging portfolios

We finally obtain:

$$egin{aligned} & \mathbf{x}_i^\star = \mathbf{\gamma} \mathbf{\Sigma}^{-1} \mathbf{\mu} = \mathbf{\gamma} rac{\mathbf{\mu}_i - \hat{\mathbf{\beta}}_i^\top \mathbf{\mu}^{(-i)}}{\hat{\mathbf{\sigma}}_i^2 \left(1 - \mathscr{R}_i^2
ight)} = \mathbf{\gamma} rac{\mathbf{\mu}_i - \hat{\mathbf{\beta}}_i^\top \mathbf{\mu}^{(-i)}}{\hat{\mathbf{s}}_i^2} \,. \end{aligned}$$

From this equation, we deduce the following conclusions:

- The better the hedge, the higher the exposure. This is why highly correlated assets produces unstable MVO portfolios.
- O The long-short position is defined by the sign of μ<sub>i</sub> − β<sub>i</sub><sup>⊤</sup>μ<sup>(-i)</sup>. If the expected return of the asset is lower than the conditional expected return of the hedging portfolio, the weight is negative.

# $\begin{array}{rll} \mbox{Markowitz diversification} & \neq & \mbox{Diversification of risk factors} \\ & = & \mbox{Concentration on arbitrage factors} \end{array}$

Hedging is the key concept of Markowitz diversification What is the impact of adding constraints? Analysis of Black-Litterman regularization Example of Bayesian optimization

### Precision matrix and hedging portfolios

#### Table: Hedging portfolios (in %) at the end of 2006

	SPX	SX5E	TPX	RTY	EM	US HY	EMBI	EUR	JPY	GSCI
SPX		58.6	6.0	150.3	-30.8	-0.5	5.0	-7.3	15.3	-25.5
SX5E	9.0		-1.2	-1.3	35.2	0.8	3.2	-4.5	-5.0	-1.5
TPX	0.4	-0.6		-2.4	38.1	1.1	-3.5	-4.9	-0.8	-0.3
RTY	48.6	-2.7	-10.4		26.2	-0.6	1.9	0.2	-6.4	5.6
EM	-4.1	30.9	69.2	10.9		0.9	4.6	9.1	3.9	33.1
ĪŪSĪHĪ	-5.0	53.5	160.0	-18.8	69.5		95.6	48.4	31.4	-211.7
EMBI	10.8	44.2	-102.1	12.3	73.4	19.4		-5.8	40.5	86.2
ĒŪR	-3.6	-14.7	-33.4	0.3	33.8	2.3	-1.4		56.7	48.2
JPY	6.8	-14.5	-4.8	-8.8	12.7	1.3	8.4	50.4		-33.2
ĞŜĊĪ	-1.1	-0.4	-0.2	0.8	10.7	-0.9	1.8	4.2	-3.3	
ŝi	0.3	0.7	0.9	0.5	0.7	0.1	0.2	0.4	0.4	1.2
$\mathscr{R}_i^2$	83.0	47.7	34.9	82.4	60.9	39.8	51.6	42.3	43.7	12.1

Source: Bruder et al. (2013)

Hedging is the key concept of Markowitz diversification What is the impact of adding constraints? Analysis of Black-Litterman regularization Example of Bayesian optimization

### The mechanism of Markowitz optimization

We consider two portfolios:

**()** The first portfolio  $y^*$  is the optimal portfolio by assuming zero correlation:

$$y_i^{\star} = \gamma \frac{\mu_i}{\sigma_i^2}$$

On the second portfolio z\* is the optimal portfolio of the hedging strategies:

(

$$z_i^{\star} = \gamma rac{\hat{eta}_i^{ op} \mu^{(-i)}}{\sigma_i^2 - s_i^2}$$

The Markowitz solution is then:

$$x_i^{\star} = y_i^{\star} + \omega_i \left( y_i^{\star} - z_i^{\star} \right)$$

where:

$$\omega_i = \frac{\Re_i^2}{1 - \Re_i^2} = \frac{\sigma_i^2 - s_i^2}{s_i^2}$$

Hedging is the key concept of Markowitz diversification What is the impact of adding constraints? Analysis of Black-Litterman regularization Example of Bayesian optimization

### Arbitrage factors and hedging portfolios

#### Example

We consider a universe of four assets. The expected returns are  $\hat{\mu}_1 = 7\%$ ,  $\hat{\mu}_2 = 8\%$ ,  $\hat{\mu}_3 = 9\%$ and  $\hat{\mu}_4 = 10\%$  whereas the volatilities are equal to  $\hat{\sigma}_1 = 15\%$ ,  $\hat{\sigma}_2 = 18\%$ ,  $\hat{\sigma}_3 = 20\%$  and  $\hat{\sigma}_4 = 25\%$ . All the correlations are equal to 50\%, except  $\rho_{1,4} = 60\%$  and  $\rho_{3,4} = 40\%$ .

Table: Linear dependence between the four assets (hedging portfolios)

Asset	$\alpha_i$		f	3 <sub>i</sub>		$\Re^2_i$
1	1.70%		0.139	0.187	0.250	45.83%
2	2.06%	0.230		0.268		37.77%
3	2.85%	0.409	0.354		0.045	33.52%
4	1.41%	0.750	0.347	0.063		41.50%

Hedging is the key concept of Markowitz diversification What is the impact of adding constraints? Analysis of Black-Litterman regularization Example of Bayesian optimization

### Arbitrage factors and hedging portfolios

#### Table: Risk/return analysis of hedging portfolios

Asset		$\hat{\mu}_i$			$\hat{\sigma}_i$	Si	$\mathfrak{R}^2_i$
						11.04%	
2	8.00%	5.94%	2.06%	18.00%	11.06%	14.20%	37.77%
3	9.00%	6.15%	2.85%	20.00%	11.58%	16.31%	33.52%
4	10.00%	8.59%	1.41%	25.00%	16.11%	19.12%	41.50%

#### Table: Optimal portfolio

Asset	ω	$y_i^{\star}$	$z_i^{\star}$	$x_i^{\star}$
1	84.62%	80.22%	132.48%	36.00%
2	60.68%	63.67%	125.09%	26.39%
3	50.43%	58.02%	118.19%	27.67%
4	70.94%	41.26%	85.40%	9.94%

Hedging is the key concept of Markowitz diversification What is the impact of adding constraints? Analysis of Black-Litterman regularization Example of Bayesian optimization

### Arbitrage factors and hedging portfolios

#### Impact of the correlation

$$ho_{3,4}=$$
 40%  $\Longrightarrow$   $ho_{3,4}=$  95%

#### Table: Linear dependence between the four assets (hedging portfolios)

Asset	$\alpha_i$		$\beta_i$				
1	3.16%		0.244	-0.595	0.724 + 47.41%		
2	2.23%	0.443		0.470	-0.157   33.70%		
3	1.66%	-0.174	0.076		0.795   91.34%		
4	-1.61%	0.292	-0.035	1.094	92.37%		

Hedging is the key concept of Markowitz diversification What is the impact of adding constraints? Analysis of Black-Litterman regularization Example of Bayesian optimization

### Arbitrage factors and hedging portfolios

Table: Risk/return analysis of hedging portfolios ( $\rho_{3,4} = 95\%$ )

Asset	$\mu_i$	$\hat{\mu}_i$	$\alpha_i$	$\sigma_i$	$\hat{\sigma}_i$	Si	$\Re_i^2$
-	7.00%	0.0.70				10.88%	
2	8.00%	5.77%	2.23%	18.00%	10.45%	14.66%	33.70%
3	9.00%	7.34%	1.66%	20.00%	19.11%	5.89%	91.34%
4	10.00%	11.61%	-1.61%	25.00%	24.03%	6.90%	92.37%

Table: Optimal portfolio ( $\rho_{3,4} = 95\%$ )

Asset	$\omega_i$	y <sub>i</sub> *	$z_i^{\star}$	$x_i^{\star}$
1	90.16%	60.73%	70.30%	52.10%
2	50.82%	48.20%	103.08%	20.31%
3	1054.10%	43.92%	39.22%	93.44%
4	1211.48%	31.23%	39.25%	-65.85%

Hedging is the key concept of Markowitz diversification What is the impact of adding constraints? Analysis of Black-Litterman regularization Example of Bayesian optimization

### Arbitrage factors and hedging portfolios

#### Impact of the expected return

$$\mu_1 = 7\% \Longrightarrow \mu_1 = 3\%$$

#### Table: Linear dependence between the four assets (hedging portfolios)

Asset	$\alpha_i$		f:	B <sub>i</sub>		$\mathfrak{R}^2_i$
1	-2.30%		0.139			45.83%
2	2.98%	0.230		0.268	0.191	37.77%
3	4.49%	0.409	0.354		0.045	33.52%
4	4.41%	0.750	0.347	0.063		41.50%

Hedging is the key concept of Markowitz diversification What is the impact of adding constraints? Analysis of Black-Litterman regularization Example of Bayesian optimization

### Arbitrage factors and hedging portfolios

Table: Risk/return analysis of hedging portfolios ( $\mu_1 = 3\%$ )

Asset	$\mu_i$	$\hat{\mu}_i$	$\alpha_i$	$\sigma_i$	$\hat{\sigma}_i$	Si	$\mathfrak{R}^2_i$
1	3.00%	5.30%	-2.30%	15.00%	10.16%	11.04%	45.83%
2	8.00%	5.02%	2.98%	18.00%	11.06%	14.20%	37.77%
3	9.00%	4.51%	4.49%	20.00%	11.58%	16.31%	33.52%
4	10.00%	5.59%	4.41%	25.00%	16.11%	19.12%	41.50%

Table: Optimal portfolio ( $\mu_1 = 3\%$ )

Asset	ω <sub>i</sub>	$y_i^{\star}$	$z_i^{\star}$	$x_i^{\star}$
1 1	84.62%	53.59%	206.52%	-75.81%
2	60.68%	99.25%	164.80%	59.46%
3	50.43%	90.44%	135.19%	67.87%
4	70.94%	64.31%	86.63%	48.48%

Hedging is the key concept of Markowitz diversification What is the impact of adding constraints? Analysis of Black-Litterman regularization Example of Bayesian optimization

### Analytical framework of adding constraints

We specify the optimization problem as follows:

$$\min \frac{1}{2} x^{\top} \Sigma x$$
  
s.t. 
$$\begin{cases} \mathbf{1}^{\top} x = 1 \\ \mu^{\top} x \ge \mu^{\star} \\ x \in \mathscr{C} \end{cases}$$

where  ${\mathscr C}$  is the set of weights constraints. We define:

• the unconstrained portfolio  $x^*$  or  $x^*(\mu, \Sigma)$ :

$$\mathscr{C} = \mathbb{R}^n$$

• the constrained portfolio  $\tilde{x}$ :

$$\mathscr{C}\left(x^{-},x^{+}\right) = \left\{x \in \mathbb{R}^{n} : x_{i}^{-} \leq x_{i} \leq x_{i}^{+}\right\}$$

Appendi×

Hedging is the key concept of Markowitz diversification What is the impact of adding constraints? Analysis of Black-Litterman regularization Example of Bayesian optimization

### Analytical framework of adding constraints

#### Theorem

Jagannathan and Ma (2003) show that the constrained portfolio is the solution of the unconstrained problem:

$$\tilde{x} = x^{\star} \left( \tilde{\mu}, \tilde{\Sigma} \right)$$

with:

$$\left\{ egin{array}{l} ilde{\mu} & \ ilde{\Sigma} = \Sigma + (\lambda^+ - \lambda^-) \, \mathbf{1}^ op + \mathbf{1} (\lambda^+ - \lambda^-)^ op \end{array} 
ight\}$$

where  $\lambda^-$  and  $\lambda^+$  are the Lagrange coefficients vectors associated to the lower and upper bounds.

 $\Rightarrow$  Introducing weights constraints is equivalent to introduce a shrinkage method or to introduce some relative views (similar to the **Black-Litterman** approach).

Hedging is the key concept of Markowitz diversification What is the impact of adding constraints? Analysis of Black-Litterman regularization Example of Bayesian optimization

### Application to the minimum variance portfolio

Table: Specification of the covariance matrix  $\Sigma$  (in %)

$\sigma_i$	$ ho_{i,j}$							
15.00	100.00							
20.00	10.00	100.00						
25.00	40.00	70.00	100.00					
30.00	50.00	40.00	80.00	100.00				

Given these parameters, the global minimum variance portfolio is equal to:

$$x^{\star} = \begin{pmatrix} 72.74\% \\ 49.46\% \\ -20.45\% \\ -1.75\% \end{pmatrix}$$

Hedging is the key concept of Markowitz diversification What is the impact of adding constraints? Analysis of Black-Litterman regularization Example of Bayesian optimization

### Application to the minimum variance portfolio

Table: Minimum variance portfolio when  $x_i \ge 10\%$ 

<i>x</i> <sub>i</sub>	$\lambda_i^-$	$\lambda_i^+$	$ ilde{\sigma}_i$	$ ilde{ ho}_{i,j}$			
56.195	0.000	0.000	15.00	100.00			
23.805	0.000	0.000	20.00	10.00	100.00		
10.000	1.190	0.000	19.67	10.50	58.71	100.00	
10.000	1.625	0.000	23.98	17.38	16.16	67.52	100.00

Table: Minimum variance portfolio when  $10\% \le x_i \le 40\%$ 

<i>x̃</i> i	$\lambda_i^-$	$\lambda_i^+$	$ ilde{\sigma}_i$	$ ilde{ ho}_{i,j}$			
40.000	0.000	0.915	20.20	100.00			
40.000	0.000	0.000	20.00	30.08	100.00		
10.000	0.915	0.000	21.02	35.32	61.48	100.00	
10.000	1.050	0.000	26.27	39.86	25.70	73.06	100.00

Hedging is the key concept of Markowitz diversification What is the impact of adding constraints? Analysis of Black-Litterman regularization Example of Bayesian optimization

### Extension to constrained MVO portfolios

#### Remark

Roncalli (2013) extends the previous result when  $\mathscr{C} = \{x \in \mathbb{R}^n : Cx \ge d\}$ . The covariance matrix is shrinked as follows:

$$\tilde{\boldsymbol{\Sigma}} = \boldsymbol{\Sigma} - \left( \boldsymbol{C}^{ op} \boldsymbol{\lambda} \mathbf{1}^{ op} + \mathbf{1} \boldsymbol{\lambda}^{ op} \boldsymbol{C} 
ight)$$

where  $\lambda$  is the vector of Lagrange coefficients associated to the constraints  $Cx \ge d$ .

Appendi×

Hedging is the key concept of Markowitz diversification What is the impact of adding constraints? Analysis of Black-Litterman regularization Example of Bayesian optimization

### Myopic behavior of portfolio managers



By using weight constraints, the portfolio manager may change (implicitly):

- the value and/or the ordering of the volatilities;
- Ithe value, the sign and/or the ordering of the correlations;
- O the underlying assumption of the theory itself.

The question is then the following:

Is the portfolio manager aware of and in agreement with these changes?

Hedging is the key concept of Markowitz diversification What is the impact of adding constraints? Analysis of Black-Litterman regularization Example of Bayesian optimization

### Portfolio optimization with a benchmark

Let  $\mu(x \mid b) = (x - b)^{\top} \mu$  be the expected excess return and  $\sigma(x \mid b) = \sqrt{(x - b)^{\top} \Sigma(x - b)}$  be the tracking error volatility, where *b* is the benchmark

The objective function is:

$$f(x \mid b) = \frac{1}{2} (x - b)^{\top} \Sigma (x - b) - \gamma (x - b)^{\top} \mu$$
  

$$\propto \frac{1}{2} x^{\top} \Sigma x - \gamma x^{\top} \left( \mu + \frac{1}{\gamma} \Sigma b \right)$$

 $\Rightarrow$  QP problem with  $Q = \Sigma$  and  $R = \gamma \tilde{\mu}$  where  $\tilde{\mu} = \mu + \frac{1}{\gamma} \Sigma b$  is the regularized vector of expected returns

- Tracking error constraints  $\Leftrightarrow$  regularization of the QP problem
- If *b* is the risk-free asset, the regularized QP solution is the capital market line (Roncalli, 2013)

Hedging is the key concept of Markowitz diversification What is the impact of adding constraints? Analysis of Black-Litterman regularization Example of Bayesian optimization

### Portfolio optimization with a benchmark

#### The penalization approach of the QP problem

• Markowitz optimization:

$$x^{\star} = rgmin rac{1}{2} x^{ op} \Sigma x - \gamma x^{ op} \mu$$

• Markowitz optimization with a benchmark:

$$egin{array}{rcl} x^{\star}(b) &=& rgminrac{1}{2}x^{ op}\Sigma x - eta x^{ op}\left(rac{\mu+\mu_b}{2}
ight) \ ext{s.t.} & x\in\Omega \end{array}$$

where  $\xi = 2\gamma$  and  $\mu_b$  is the vector of Black-Litterman implied expected returns<sup>a</sup>.

<sup>a</sup>If the benchmark *b* is the optimal portfolio, we have  $b = \gamma \Sigma^{-1} \mu_b$ 

Hedging is the key concept of Markowitz diversification What is the impact of adding constraints? Analysis of Black-Litterman regularization Example of Bayesian optimization

### Portfolio optimization with views

Black and Litterman (1992) state that vector  $R_t$  of asset returns follow a Gaussian distribution:

$$R_t \sim \mathcal{N}(\tilde{\mu}, \Sigma_m)$$

where:

•  $\tilde{\mu}$  is the implied expected return associated with the current allocation  $x_0$ :

$$\tilde{\mu} = r + \mathrm{SR}\left(x_0 \mid r\right) \frac{\Sigma_m x_0}{\sqrt{x_0^\top \Sigma_m x_0}}$$

•  $\Sigma_m$  is the market covariance matrix of asset returns The portfolio manager's views are given by:

$$PR_t = Q + \varepsilon$$

where P is a  $(k \times n)$  matrix, Q is a  $(k \times 1)$  vector and  $\varepsilon \sim \mathcal{N}(0, \Sigma_{\varepsilon})$  is a Gaussian vector of dimension k.

Hedging is the key concept of Markowitz diversification What is the impact of adding constraints? Analysis of Black-Litterman regularization Example of Bayesian optimization

### A new QP problem

#### We deduce that:

$$\begin{split} \bar{\mu} &= \mathbb{E}\left[R_t \mid PR_t = Q + \varepsilon\right] \\ &= \tilde{\mu} + \Sigma_m P^\top \left(P\Sigma_m P^\top + \Sigma_\varepsilon\right)^{-1} (Q - P\tilde{\mu}) \end{split}$$

and:

$$\bar{\Sigma} = \mathbb{E} \left[ (R_t - \bar{\mu}) (R_t - \bar{\mu})^\top | PR_t = Q + \varepsilon \right]$$
  
=  $\Sigma_m - \Sigma_m P^\top \left( P \Sigma_m P^\top + \Sigma_\varepsilon \right)^{-1} P \Sigma_m$ 

#### The case of absolute views

If  $P = I_n$  and  $Q = \breve{\mu}$ , we deduce that:

$$\bar{\mu} = \left(I_n - \Sigma_m (\Sigma_m + \Sigma_{\varepsilon})^{-1}\right) \tilde{\mu} + \Sigma_m (\Sigma_m + \Sigma_{\varepsilon})^{-1} \breve{\mu}$$

Hedging is the key concept of Markowitz diversification What is the impact of adding constraints? Analysis of Black-Litterman regularization Example of Bayesian optimization

### The regularized QP problem of the Black-Litterman model

Let  $\hat{\Sigma}$  be the empirical covariance matrix.

• If we assume that  $\Sigma_m = \tau \hat{\Sigma}$  and  $\Sigma_{\varepsilon} = \tau \hat{\Sigma}$ , we obtain:

$$ar{\mu}=rac{ ilde{\mu}+ar{\mu}}{2}$$

(a) If we assume that  $\Sigma_m = \hat{\Sigma}$  and  $\Sigma_{\varepsilon} = \tau \hat{\Sigma}$ , we obtain:

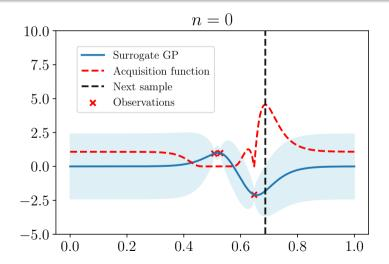
$$ar{\mu} = rac{ au}{1+ au} ilde{\mu} + rac{1}{1+ au} ar{\mu}$$

#### Black-Litterman and regularization

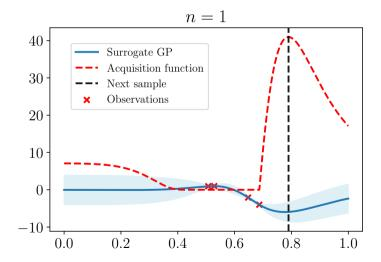
The Black-Litterman model with absolute views is a special case of the tracking-error optimization problem where:

- the current allocation  $x_0$  is the benchmark;
- the uncertainty on the views and the covariance matrix of asset returns are in the same order of magnitude (τ is equal to one).

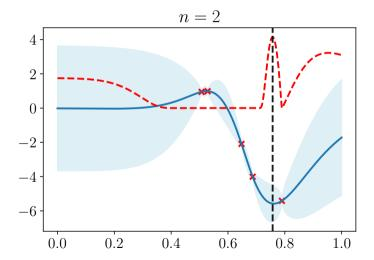
Hedging is the key concept of Markowitz diversification What is the impact of adding constraints? Analysis of Black-Litterman regularization Example of Bayesian optimization



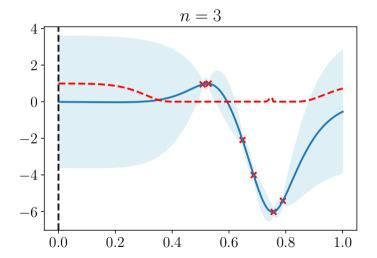
Hedging is the key concept of Markowitz diversification What is the impact of adding constraints? Analysis of Black-Litterman regularization Example of Bayesian optimization



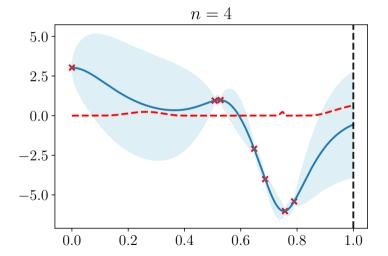
Hedging is the key concept of Markowitz diversification What is the impact of adding constraints? Analysis of Black-Litterman regularization Example of Bayesian optimization



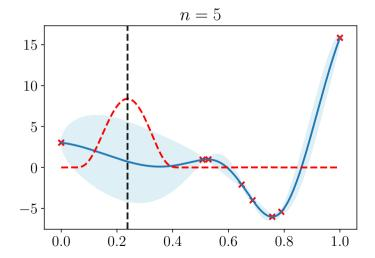
Hedging is the key concept of Markowitz diversification What is the impact of adding constraints? Analysis of Black-Litterman regularization Example of Bayesian optimization



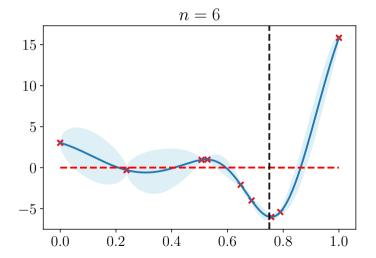
Hedging is the key concept of Markowitz diversification What is the impact of adding constraints? Analysis of Black-Litterman regularization Example of Bayesian optimization



Hedging is the key concept of Markowitz diversification What is the impact of adding constraints? Analysis of Black-Litterman regularization Example of Bayesian optimization



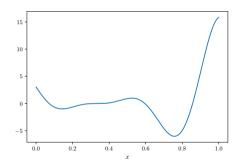
Hedging is the key concept of Markowitz diversification What is the impact of adding constraints? Analysis of Black-Litterman regularization Example of Bayesian optimization



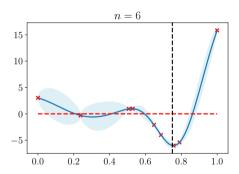
Hedging is the key concept of Markowitz diversification What is the impact of adding constraints? Analysis of Black-Litterman regularization Example of Bayesian optimization

### Example of Bayesian optimization

## Figure: Objective function of the minimization problem



#### Figure: Solution of the Bayesian optimization



Back to	во
---------	----

Hedging is the key concept of Markowitz diversification What is the impact of adding constraints? Analysis of Black-Litterman regularization Example of Bayesian optimization

### Disclaimer

This material is provided for information purposes only and does not constitute a recommendation, a solicitation, an offer, an advice or an invitation to purchase or sell any fund, SICAV, sub-fund, ('the Funds') described herein and should in no case be interpreted as such.

This material, which is not a contract, is based on sources that Amundi considers to be reliable. Data, opinions and estimates may be changed without notice.

Amundi accepts no liability whatsoever, whether direct or indirect, that may arise from the use of information contained in this material. Amundi can in no way be held responsible for any decision or investment made on the basis of information contained in this material.

The information contained in this document is disclosed to you on a confidential basis and shall not be copied, reproduced, modified, translated or distributed without the prior written approval of Anundi, to any with gensor on entity in any country or jurisdiction which would subject Anundi or any of the Funds', to any repartments within these jurisdictions or where it might be considered as unlawful. Accordingly, this material is for distribution solely in jurisdictions where permitted and to persons who may receive it without breaching applicable legal or regulatory requirements.

Not all funds, or sub-funds will be necessarily be registered or authorized in all jurisdictions or be available to all investors.

Investment involves risk. Past performances and simulations based on these, do not guarantee future results, nor are they reliable indicators of futures performances.

The value of an investment in the Funds, in any security or financial product may fluctuate according to market conditions and cause the value of an investment to go up or down. As a result, you may lose, as the case may be, the amount originally invested.

All investors should seek the advice of their legal and/or tax counsel or their financial advisor prior to any investment decision in order to determine its suitability.

It is your responsibility to read the legal documents in force in particular the current French prospectus for each fund, as approved by the AMF, and each investment should be made on the basis of such prospectus, a copy of which can be obtained upon request free of charge at the registered office of the management company.

This material is solely for the attention of institutional, professional, qualified or sophisticated investors and distributors. It is not to be distributed to the general public, private customers or retail investors in any jurisdiction whatsoever nor to "US Persons".

Moreover, any such investor should be, in the European Union, a "Professional" investor as defined in Directive 2004/39/EC dated 21 May 2004 on markets in financial instruments ("HIFD") or as the case may be in each local regulations and, as far as the offering in Swatzerland is concerned, a "Joulified Investor" within the meaning of the provisions of the Swats Collective Investment Schemes Ordinance of 23 June 2006 (CISA), the Swats Collective Investment Schemes Ordinance of 22 November 2006 (CISO) and the FINMA's Circutal 086 on Public Ording within the meaning of the legislation on Collective Investment Schemes Ordinance of 22 November 2006 (CISO) and the FINMA's Circutal 086 on Public Ording within the meaning of the legislation or Collective Investment Schemes Ordinance of 20 November 2006. In one very the state of the definition of "auffield investors" as defined in the MIFID or in each local regulation, or in Switzerland to investors who do not comply with the definition of "auffield investors" as defined in the public ordinand regulation.

Amundi, French joint stock company ("Société Anonyme") with a registered capital of €1 086 262 605 and approved by the French Securities Regulator (Autorité des Marchés Financiers-AMF) under number GP 04000036 as a portfolio management company,

90 boulevard Pasteur, 75015 Paris-France

437 574 452 RCS Paris.

www.amundi.com